

Drought and Its Impact on Photosynthetic Regulation: An Overview

Priyanka Aley, Prasann Kumar*

Department of Agronomy,

School of Agriculture, Lovely Professional University, Punjab, India.

Abstract

The plant is a major source of every living organisms but the same as any other living organism's plant need nutrients for their growth and development. Plants required some specific environment to grow properly but some factors affect or disturb the function of the plants it can be both biotic and abiotic and in terms of physiology it is known as stress. It affects the physiological process of plants like photosynthesis, respiration, antioxidants and hormonal metabolism and in response to these plants show some change in there functions. Plants adjust themselves according to the condition occurred in the environment like during drought stress the transpiration rate is slow down to prevent water loss.

Keywords: Agriculture, Biotic, Drought, Energy, Grain, Height, Plant.

Introduction

Stomata act as pressure regulators that prevent xylem pressure from runaway cavitation thresholds and the process of photorespiration increases. Plants attempt to ensure themselves using enactment of their inward guard framework, yet extreme dry season causes brokenness of this safeguard framework (Aekerson et al., 1977). The awkwardness between age and searching for responsive oxygen species (ROS) prompts oxidative pressure. Dictated by evolution, plant success in unfriendly environments (including drought) involves a plethora of responses, from early responses to longer-term metabolic and physiognomic alterations that can sustain acclimation and survival (Lawlor, 2009). From the work being delivered in the most recent decade, it became evident that plants see and react quickly to changes (even little) in water status through a progression of physiological, cell, and atomic occasions creating in equal. Plants are exposed to a few cruel natural burdens that antagonistically influence development, digestion, and yield. Yield misfortunes brought about by dry spell are the most noteworthy among misfortunes brought about by all abiotic stresses. A dry spell can impact water digestion in plants and cause huge changes in plant morphology, physiology, and natural chemistry. Drought,

salinity, low and high temperatures, flood, pollutants, and radiation are the important stress factors limiting the productivity of crops. Ongoing investigations uncovered that sub-atomic and metabolic reactions of plants to a blend of stresses are remarkable and can't be extrapolated from the different investigation of stress. Among these one of the environmental factor that the plant responds to is drought (Zhibo et al., 2018). A drought can be defined as a prolonged shortage of water it can occur for various reason and it is the major problem in some parts of the world. It can be last long for many days it can be a few days, months or can go as long as years. The drought is said to be drought when it lasts long more than 15 days it can have a very bad impact on living beings and a great loss for agriculture because as we all know plants need water for growth and development. Also, from an agriculture point of view, the dry spell is eventually defined regarding its impacts on yield, since this is an important issue while tending to the improvement of harvest creation submerged constrained situations (Siddhique et al., 2016). As the key procedure of essential digestion, photosynthesis assumes a focal job in plant execution under dry season Also, from an agriculture point of view, the dry spell is eventually defined regarding its impacts on yield, since this is the important issue while tending to the improvement of harvest creation submerged constrained situations (Aekerson et al., 1977). As the key procedure of essential digestion, photosynthesis assumes a focal job in plant execution under dry season. The decrease observed in leaf net carbon take-up because of plant water deficits is trailed by a change in parcelling of the photograph absorbs at the entire plant level, comparing all in all to an expansion in the root to shoot proportion. This is the aftereffect of the decrease in shoot development and the upkeep of root development under diminishing water in the dirt. Such a reaction is interceded by hormonal control, in particular by abscisic corrosive (ABA), ethylene, and their connections (Chaves & Oliveira, 2004). Photosynthesis, together with cell development, is among the essential procedures to be influenced by the dry spell (Bogeat et al., 2007). The impacts can be immediate, as the diminished CO₂ accessibility brought about by dissemination constraints through the stomata and the mesophyll or the changes of photosynthetic digestion or they can emerge as auxiliary impacts, to be specific oxidative pressure. The last is generally present under different pressure conditions and can truly influence leaf photosynthetic hardware. the general impacts of a dry spell on plant development are genuinely notable, the essential impacts of water deficit at the biochemical and the atomic levels are not surely known (Aekerson et al., 1977). Dry season pressure confines plant development by diminishing photosynthetic rate. The fundamental elements liable for diminished photosynthesis could be (stomatal conclusion because of diminished CO₂), nonstomatal (diminished photosynthetic movement in mesophyll tissue), or both. Under dry season pressure,

vitality scattering components, for example, heat dissemination or photorespiration, assume jobs in the dry spell resistance of plants. Concerning leaves, the gas trade record mirrors its "clear" attributes, while chlorophyll fluorescence mirrors its "inborn" qualities. Dry season resilience in plants is chiefly showed by impacts, for example, the aggregation of osmotic substances, changes in film lipid organization, searching of receptive oxygen species (ROS), and a guideline of protein acceptance and hormonal parity. Dry spell pressure causes an unevenness between the creation and rummaging of ROS in plants. ROS gathering causes layer harm and film lipid peroxidation (Flexas et al., 2012). A few cancer prevention agent compounds and osmotic substances (counting dissolvable sugars, proteins, free prolyls, etc) in plants comprise the cell reinforcement chemical frameworks, which search these ROS and ensure macromolecules in plant cells. The dry season limits plant development and field crops creation more than some other ecological anxieties (He et al., 2020). Dry spell pressure is one of the natural elements constraining the photosynthesis of plants. Two photic frameworks II (PS II) is extremely delicate to inhibitory natural components and dry season pressure brings about harm to PS II response focuses. The dry season is one of the most significant a-biotic pressure on-screen character (Chaves et al., 2002), which influences pretty much every aspect of plant development. The dry spell resistance of plants can e portrayed by development reaction, changes in water euphorias of tissues presented to low water potential (Bogeat et al., 2007), accumulation of particles in tissues and stomatal conductance of overhang, and so forth. Chlorophyll fixation has been known as a list for assessment of source, in this way reduction of this can be thought of as a nonstomata restricting component in the dry season pressure conditions. There are reports about diminishing chlorophyll in dry spell pressure conditions (Ding et al., 2013). Likewise, it is accounted for that chlorophyll substance of safe and touchy cultivars to dry season and warm pressure decreased. Chlorophyll and higher carotenoids with stress resilience in plants are related with chlorophyll fluorescent estimating a moderately innovation that lately can examine the impacts of various anxieties including dry season, saltiness and temperature on photosynthetic proficiency (or yield) of leaves in the ranch (or field) and nursery conditions show are utilized (Chaves, 1991).

Fig 1. Land affected by drought



Source: Drought Causes, Stages, and Problems (thoughtco.com)

Causes of drought

Nowadays climate is changing drastically which is affecting the weather and season timing leading to an increase in the temperature and the number of harmful gases in the atmosphere and it is the main factor triggering drought stress various other factors cause drought i.e. high temperature, high wind velocity, not optimum rainfall or no rainfall, the intensity of the light (Grassi et al., 2005). These all increase the rate of evaporation from the soil and make it dry and also the more water loss from the plant subsequently expose it to drought stress. At times dry season doesn't happen really on account of a water deficit in the atmosphere. At times there is sufficient water in the dirt yet a few soil factors, for example, saltiness, low soil temperatures, and flooding forestall or decline water take-up by attaches and in this manner lead to water stress in plants (Mittler, 2006). This sort of dry spell is called pseudo-drought or physiological dry season and the climatic conditions are not deciding elements (Bogeat et al., 2007).

Effects of drought

Drought is a major problem for flora and fauna too. We all need water for our survival. The impacts of the dry season are far-reaching and affect the earth and the public overall. The role of water is an integral part of every human movement just as the life of plants and creatures (Demidchik, 2015). On this premise, the expanded

inadequacy of water can influence living beings in different manners both legitimately and by implication. , For the most part, order the impacts of drought can along these lines, as ecological, monetary, and social. The major effect of drought is on plants. A plant needs the optimum amount of water for its better metabolism. But the water should be accurate because more water can also cause the flooding stress by which the cell of a plant swell up and burst and less water cause the drought stress by which the plants dry up and they die (Farooq et al., 2009). The indications of the dry season in plants change contingent upon the plant species, formative stage, development conditions, and other natural truth. Dry season seriousness, dry spell length, soil physicochemical conditions, and plant life are different components influencing dry spell indications in plants (Bogeat et al., 2007). Largely, dry spell side effects incorporate loss of leaf turgor, hanging, shrinking, etiolating, yellowing, and untimely leaf ruin. Additionally, some abnormal side effects incorporate bark and twig break, branch dieback, diminishing tree and bush shade, rot, and poor and hindered development. Finally, under outrageous conditions, plant passing happens (fig. 2).

Fig 2. Effect of drought in various fields



Effect of drought stress in plant

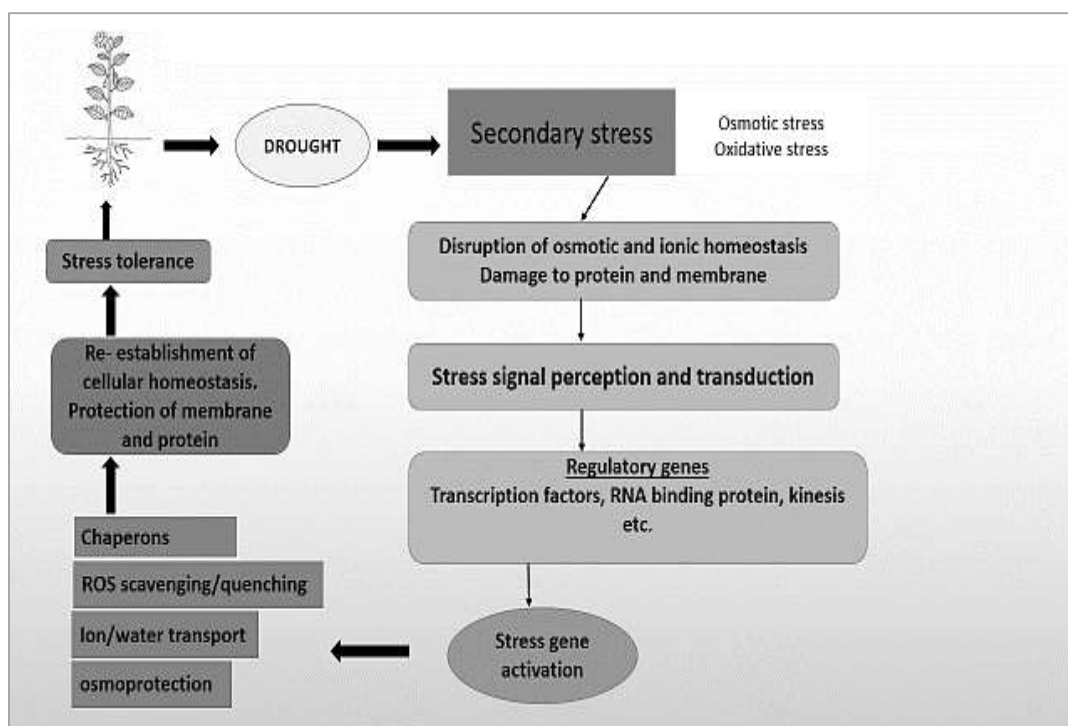
Climate change is a significant problem. Extreme events that occur in climate affect the plant-like change in temperature, intense or no precipitation. Increased drought risk or flooding etc. nowadays global warming playing a major role in fluctuations of this climate. As we, all know plants need a large amount of water and no. of nutrients up to developing to the developed stage and if plants may face the scarcity of these the development will be slow (Lawlor & Cornic, 2002). The water content in the soil if decreases it may affect the physiological and biochemical activities and disturb the metabolism of the plants. Due to the water scarcity in the soil, even the land is fertilized the nutrients will not suffice for the plants even if it is already present in the soil because if non-water there will be no movement or transportation of the nutrients (Flaxas et al., 2012). Therefore, drought is a serious problem as it affects germination, metabolic activities, respiration and photosynthesis. In the agriculture field to cultivate crops water is needed without irrigation the production will not occur (Maria, 2005).

Plant responses to drought

The plant needs water for its growth and development but if the water is not available, it shows some responsibility towards the drought. An essential reaction of plants exposed to dry spell pressure is development capture. Shoot, development hindrance under dry spell diminishes metabolic requests of the plant and assembles metabolites for the combination of defensive mixes required for osmotic alteration. Root development capture empowers the root meristem to stay useful and offers to ascend to quick root development when the pressure is alleviated (Chaves et al., 2003). Horizontal root hindrance has additionally been believed to be a versatile reaction, which prompts development advancement of the essential root, empowering extraction of water from the lower layers of soil. Blend of perfect solutes like polyols and proline under pressure keeps the water misfortune from cells and assumes a significant job in turgor upkeep. In the breath process, then again, expanded respiratory rates have likewise been seen submerged shortage and these lead to an expansion in the intercellular CO₂ levels in leaves. The Association of metabolic procedures in chloroplasts and mitochondria has been accounted for. For instance, mitochondria are engaged with handling the glycolate delivered in chloroplasts during photorespiration. Mitochondrial breath additionally assumes a significant job in disseminating the NADPH produced during photosynthetic light responses through sort II NADPH dehydrogenases arranged on the grid side (Pinheiro et al., 2001). Subsequently, leaf mitochondria go about as a security motor that empowers the plant to adapt to varieties in chloroplast digestion submerged pressure. Other than this, the procedure, which

is influence by this pressure, is photosynthesis. Water deficit–instigated ABA blend realizes stomata conclusion, which causes a diminishing in intercellular carbon dioxide fixation and represses photosynthesis (Chaves et al., 2003). This restraint is reversible and photosynthesis can continue if stomata open upon pressure evacuation. Then again, open stomata and high water drove conductance under dry spell empower photosynthesis and supplement gracefully to the take shots at the expense of gambling turgor misfortune (fig. 3).

Fig 3. Plant response towards drought



Source: PLANT RESPONSE TOWARDS DROUGHT - Bing images

Photosynthesis

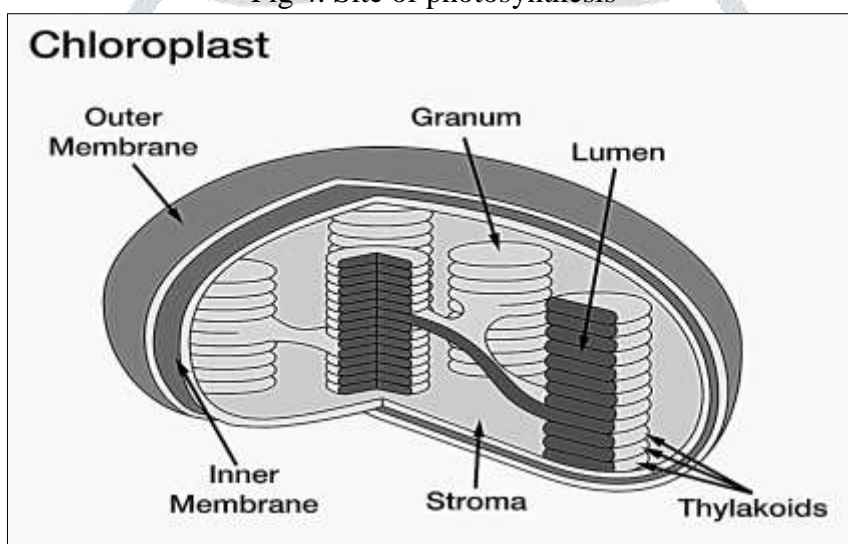
Photosynthesis is the process by which plants make their food this is the definition, which we are using since childhood, as we all know plants are autotrophic, and in the presence of sunlight, the process occurs. Photosynthesis definition expresses that the procedure only happens in the chloroplasts through photosynthetic shades, for example, chlorophyll a, chlorophyll b, carotene and xanthophyll. Every single green plant and a couple of other autotrophic creatures use photosynthesis to blend supplements by utilizing carbon dioxide, water and daylight (Kumari & Kumar, 2020). The side effect of the photosynthesis procedure is oxygen. Equation of photosynthesis-



This process occurs in the chloroplast. All the green part of the plant contain chloroplast. These cell organelles are available just in plant cells and are situated inside the mesophyll cells of leaves. During the

procedure of photosynthesis, carbon dioxide enters through the stomata of the leaves; water is consumed by the root hairs from the soil atmosphere and is carried out to the leaves through the xylem vessels. Chlorophyll ingests the light vitality from the sun to part water atoms into hydrogen and oxygen (He et al., 2020). The hydrogen from water atoms and carbon dioxide retained from the air is utilized in the creation of glucose. Moreover, oxygen is freed out into the environment through the leaves as a waste item. Glucose is an important by-product of nourishment for plants that give vitality to development and advancement, while the rest is put away in the roots, leaves, and organic products for some time in the future. Colours are other central cell parts of photosynthesis (Chaves et al., 2003). They are the particles that grant shading and they ingest light at some particular frequency and reflect the unabsorbed light (fig. 4).

Fig 4. Site of photosynthesis



Source: Biology: the miracle of life: Photosynthesis: Chemiosmosis (Chloroplast vs. Mitochondria) (biology-themiracleoflife.blogspot.com)

However, several factors can affect photosynthesis i.e. light intensity, the concentration of carbon-dioxide, temperature, humidity and most important the quantity of water. The plant needs an appropriate amount of water for better growth and development but, if the water is present in a large amount it will affect the plant and if it is in less amount the plant may die. In-plant terms, these factors are known as stress and drought stress is one of the common problems it disturbs the metabolism and function of the plant. In these conditions like drought stress plant closes there stomata to prevent transpiration or loss of water. Decrease the rate of carbon dioxide and inhibition of ribulose-1, 5-biphosphate. Carboxylase/oxygenase activity and synthesizing ATP leads to the decrease of the total rate of photosynthesis under these drought stress condition. Reduced inhibition of photosynthesis under drought stress is of great importance for drought tolerance (Maria, 2008). Another plant

response to drought stress is a change in photosynthetic pigment content. Photosynthetic pigments play important roles in harvesting light. The content of both chlorophyll a and b changes under drought stress (Farooq et al., 2009). The carotenoids play fundamental roles and help plants to resist drought stress (Jaleel et al., 2009). Drought stress inhibits Chl a/b synthesis and decreases the content of Chl a/b binding proteins, leading to reduction of the light-harvesting pigment-protein associated with photosystem II.

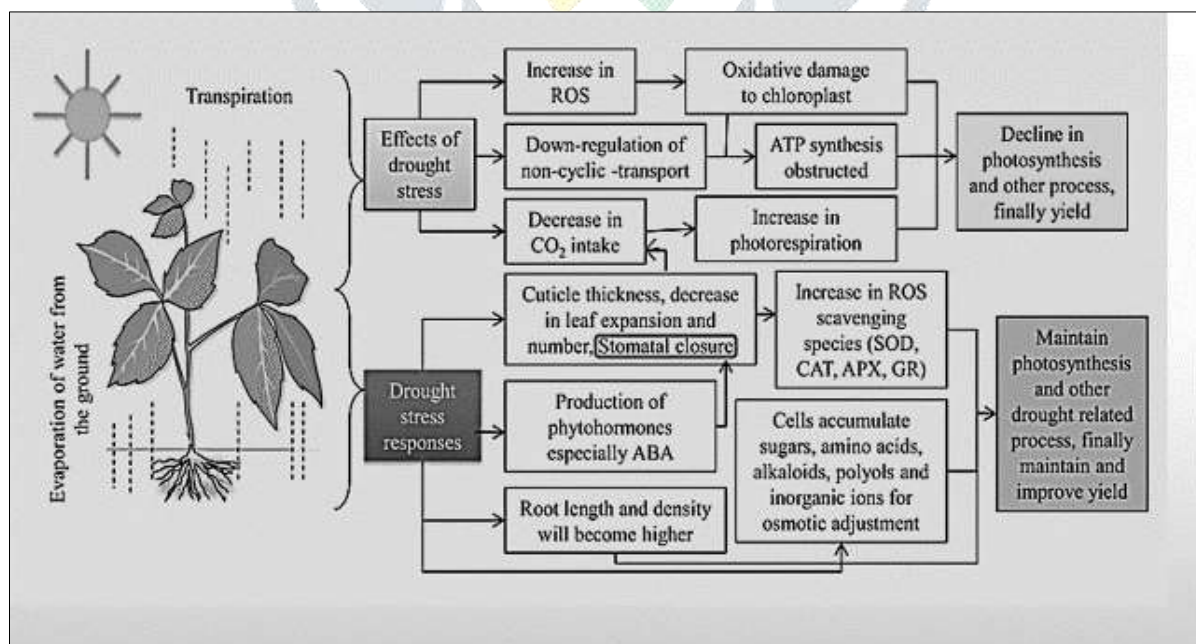
Drought constraints to photosynthesis

Water accessibility is a significant factor influencing plant development and yield in dry and semi-arid areas, where plants are regularly exposed to times of the dry season. Under dry season pressure conditions, numerous metabolic procedures, including photosynthesis, are contrarily influenced. In light of the dry spell pressure, plants experience certain progressions at a physiological, biochemical and atomic level, which thusly influence the procedures of photosynthesis, breath, translocation of particles and supplements in plants and action of plant development controllers (Ding et al., 2013). The reactions of photosynthesis to raised CO₂ fixations have been explored in numerous reports (e.g., most for fenced-in area results; Long et al., 2004; for nothing air CO₂ improvement (FACE)). The incitement of the light-immersed photosynthetic CO₂ osmosis rate is a general reaction to CO₂ advancement, with a normal of 31% in the FACE tests, and 23–58% in the pruned plant tests from before reports. Accordingly, there is more noteworthy variety in the incitement by raised CO₂, contingent upon the plant species, PFTs, and their environmental factors, explicitly ecological conditions like nourishment and water asset accessibility (Chaves et al., 2003). For example, raised CO₂ prompts an expansion in the Asat of *Arabidopsis thaliana* leaves by 82%, since the N accessibility is sufficient. The greatness of the incitement by CO₂ enhancement fluctuates with the distinctive plant useful sorts (PFTs), with a most extreme for trees and C₃ grasses; moderate for bushes, C₃ and C₄ harvests, and vegetables; and least for C₄ grass. For example, water inadequacy harms essential association structure, which restrains carbon osmosis and harms photosynthetic mechanical assembly. Past investigations have outlined the lessening in photosynthesis of leaves is normally brought about by stomata confinement under gentle to direct dry season conditions and non-stomata restriction under extreme dry spell conditions. Several late survey papers have managed this issue in a far-reaching way (Zhibo et al., 2018). Diminished CO₂ dissemination from the environment to the site of carboxylation is commonly viewed as the primary driver for diminished photosynthesis under mellow to direct water restriction. This limitation includes stomata and a mesophyll component. In species well adapted to dry environments, the

feed-forward responses of stomata to soil and atmospheric dryness are important components of plant water saving. Stomata act as pressure regulators that prevent xylem pressure from runaway cavitation thresholds. This is visible in the midday closure of stomata on hot days or in the decreased stomatal conductance in response to mild soil dehydration, in plants whose tissue water status is high. Both responses seem to be mediated by ABA synthesized in or transported to the leaves (from dehydrating roots) and are modulated by numerous internal and external factors, as will be discussed later on. At the point when diminished stomatal conductance is joined with supported high irradiance, leaves are exposed to abundance episode vitality comparative with the accessible intercellular CO₂, and the pace of decreasing force creation can beat the pace of its utilization by the Calvin cycle (Grassi et al., 2005). Under such conditions, the down-guideline of photosynthesis, or even photoinhibition, can be an incredible barrier instrument in C3 plants. Such protection may be achieved by the regulated thermal dissipation occurring in the light-harvesting complexes, involving the xanthophyll cycle and the lutein cycle. These photoprotective mechanisms compete with photochemistry for the absorbed energy, leading to a downregulation of photosynthesis evidenced by the decrease in quantum yield of photosystem II (PSII). If the limitation of the rate of CO₂ assimilation is accompanied by an increase in the activity of another sink for the absorbed energy, for example, photorespiration. In the Mehler peroxidase reaction, the decline in non-cyclic electron transport will be proportionally less than the decrease observed in the rate of CO₂ assimilation (Flexas et al., 2012). This type of response has been well documented in C3 plants native to semi-arid regions and less so in C4 plants. Recent evidence suggests that the equal or even stronger susceptibility to water deficits observed in C4 plants as compared with C3 plants, despite the CO₂concentrating mechanism in the former, may be ascribed to the limited capacity of photorespiration or the Mehler reaction to act as alternative electron sinks for excess reducing power. The biochemical composition of the limitation of photosynthesis under water deficits is generally estimated as much smaller than the diffusion limitation. Energy balance was also recognized as a key component of cell functioning under a limited supply of CO₂ and high light. Under such conditions, had found an impaired ATP production and thus ribulose biphosphate (RuBP) regeneration, and recently reactive oxygen species (ROS) generated under highly reduced conditions in the chloroplast were shown to damage ATP synthase (Siddique et al., 2016). Reduction in photosynthesis is attributed to the decrease in turgor pressure, closure of stomata, limitation of gas exchange, reduction in CO₂ assimilation, impaired photosynthetic apparatus mainly PSI & PSII and enhanced metabolite fluxes. Significant reductions in mesophyll conductance and stomatal conductance, as well as in ETR, are caused by severe drought conditions. The decline in inorganic phosphate reserves in the

Calvin cycle could be the cause of declined photosynthetic rate, which occurs by synthesis and accumulation of sugars during drought stress. Over-reduction of the photosynthetic electron chain can be a consequence of a drought-induced decline in photosynthetic rate (He et al., 2020). The excitation vitality created because of these occasions must be dispersed. This vitality can be ousted out through non-photochemical extinguishing by xanthophyll cycle so that PSII can be adequately ensured against the expanded creation of unsafe ROS. Rates of dry season pressure can change the division of carbon at both leaf and entire plant level by obstructing the utilization and creation of photo-assimilates. Henceforth, modifications in the size of the carbohydrate pool rely upon the timeframe just as the seriousness of water scarcity. However, under mild drought stress, a decline in starch level is accompanied by the accumulation of soluble sugars (Maria, 2005). This shift in carbon division can be adaptive and may induce the ability of osmotic adjustment in plants (fig. 5).

Fig 5. Physiological effects and responses to drought stress



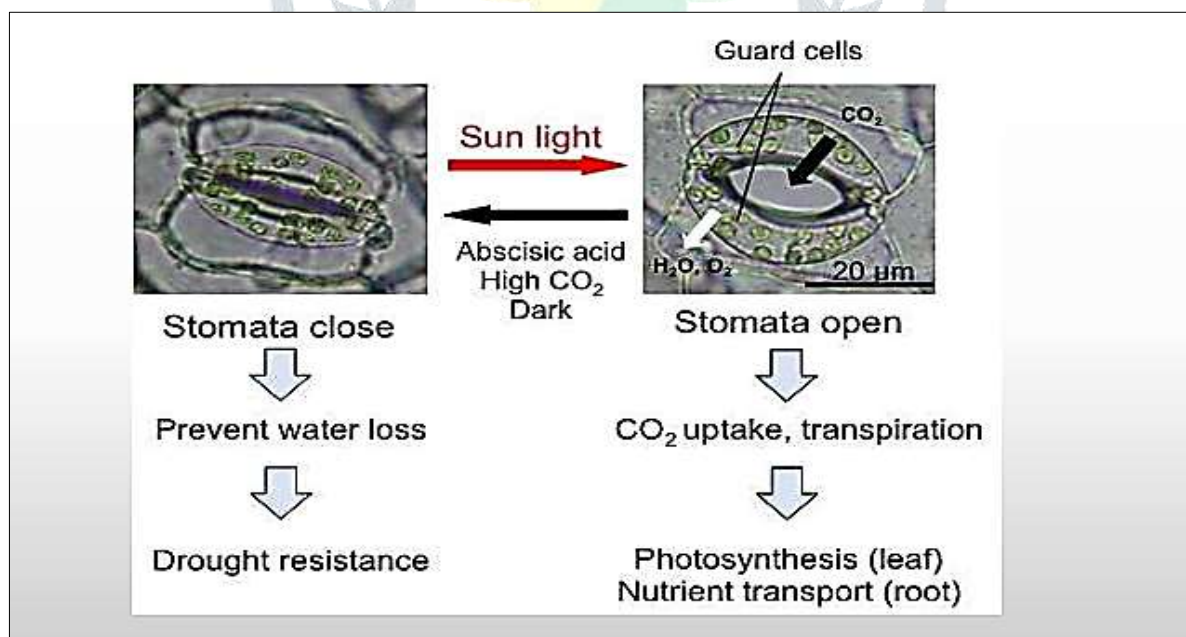
Source: Physiological effects and responses to drought stress - Bing images

Stomata constraint of photosynthesis during drought stress

Proof that disabled ATP combination is the primary factor constraining photosynthesis considerably under a gentle dry spell has additionally animated discussion. To beat this, we have misused the connection between stomatal conductance (g) and photosynthetic CO₂ absorption, since an early and dynamic impact of the dry season is a stomatal conclusion. We have as of late showed that, by relating photosynthetic parameters to their comparing light-saturated g, an example of reactions is uncovered which is autonomous of acclimation forms and just somewhat reliant on the cultivars and species. Stomata conclusion is one of the significant procedures that happen during dry spell pressure. As stomata close, carbon dioxide flexibly for digestion is repressed (Kumari & Kumar, 2020). This happens especially during mellow dry season pressure, in any case, as per a few investigations, non-stomata elements can altogether add to the constraint of photograph amalgamation during the dry season. These dry spell pressure conditions can straightforwardly influence ATP synthase, which brings about a confined gracefully of ATP (Chaves et al., 2003). When stomata close, the convergence of carbon dioxide in cell spaces of leaves falls, which brings about the ill-advised working of metabolic procedures, for instance, restraint in sucrose phosphate synthase and nitrate reductase. Estimated that the framework helps adjustment to up and coming parchedness worry by shutting stomata and dropping water misfortunes from homiohydric plants. Even though the opening of stomata should be helpful when water supplies are adequate because improved gas trade helps carbon accumulation along these the development execution of plants contradict each other for limited assets. Stomata restriction is the main consideration in a decrease in photosynthetic rate during dry spell pressure, while non-stomata impediment adds to a decrease in the effectiveness of photosynthetic framework II photochemistry, inaccessibility of carbon dioxide in chloroplasts and abatement in Rubisco action, which is related to an expansion in water pressure power and length of dry spell pressure. As soon as the leaf water potential falls, carbon dioxide levels are diminished because of the closure of stomata openings, which in turn results in a decrease in photosynthetic rate (Grassi et al., 2005). The wall of cell damage and stomata conclusion is a central point for declined carbon dioxide digestion by leaves. Also, any unsettling influence that influences the working of catalysts, especially those having an impact in ATP blend and carbon dioxide obsession in leaves, can be a central point prompting deterrent in photosynthetic responses. The photosynthetic rate in leaves diminishes because of the increment in water pressure. This diminishing in photosynthesis is an aftereffect of both hampered chloroplast movement and stomatal conclusion bringing about lower dispersion of CO₂. An

increased external supply of carbon dioxide can help overcome stomatal limitation to photosynthesis (Chaves et al., 2003). Stomatal conductance is incredibly delicate to physiological and ecological components. Ecological elements like air dampness and temperature, just as inside physiological elements like leaf water present in there, control stomata functions. Water shortage stress prompts a dynamic reduction of photosynthesis, which is an outcome of change in C and N digestion. A strong relationship has been discovered between maximum stomatal conductance and nitrogen concentration in leaves. The function of stomata is controlled by changes in turgor pressure in the guard cell cells that are situated in the epidermis and, thus, this procedure shields plants from lack of hydration and passing during fluctuating ecological conditions (Kumari & Kumar, 2020). Numerous components control stomatal confinement. Leaf water status, carbon dioxide fixation, power of light, and substance signs can likewise bring about opening or shutting of stomata. Consequently, an intricate arrangement of components is associated with stomatal reaction to dry spell pressure. Stomatal confinement prompts imperatives in the dispersion of carbon dioxide into intercellular spaces in leaves. It is the main significant occasion that happens in light of dry season pressure. An investigation on C4 plants demonstrates that stomatal conductance diminishes with diminishing leaf water status, which prompts a decrease in photosynthetic rate in these plants (Chaves et al., 2003). (Fig. 6).

Fig 6. Stomata function during drought stress



Source: Stomata function during drought stress - Bing images

Effect in photorespiration

During drought stress, the plant needs less light and an abundance of light can harm the photosynthetic apparatus prompting photoinhibition. The primary objective of this harm by over the top light is PS II since PSI is steadier than PS II to build light power. Photorespiration or warm dispersal are intended to dispose of abundance light, Hence the rate of these processes also significantly increases during drought stress (Ding et al., 2013). C₄ plants can avoid photorespiration to promote CO₂ fixation with higher light use efficiency. On the other hand, the down-regulation of the photosynthesis capacity is also more profound in C₃ species than in C₄ species, due in part to the N dilution, possibly because C₃ plants need to invest more N from the leaf into Rubisco, relative to the C₄ species, so that the former may easily undergo more severe N dilution under CO₂ enrichment with no CCM (He et al., 2020).

The effect in ROS (Reactive Oxygen Species)

During a drought, the measure of ROS likewise ascends because of overabundance vitality, which prompts oxidative harm in photosynthetic apparatus. These ROS can be hydrogen peroxide, superoxide, or free hydroxyl radicals. ROS hurt whole plant cell biopolymers, bringing about their brokenness. They trigger plasma membrane Ca²⁺-permeable and K⁺-permeable cation channels plus annexins, catalyzing Ca²⁺ signalling events, K⁺ leakage, and triggering programmed cell death (Lawlor & Cornic, 2002). Antioxidant molecules present in different parts of plant cells are used for scavenging these free radicals and protecting vital photosynthetic machinery. The damage caused by ROS species to chloroplast ATPase results in a decreased rate of photosynthesis in plants during periods of low carbon dioxide and excess light.

The reaction that now and again triggers customized cell passing (PCD), the job of reactive oxygen species creation and control during this stress pressure is yet to be settled. The ROS appear to have a double impact under abiotic stress conditions that rely upon their general cell sum. Whenever kept at moderately low levels they are probably going to work as segments of a pressure-flagging pathway, activating pressure barrier/acclimation responses (Kumari & Kumar, 2020). However, when arriving at a specific degree of phototoxicity ROS become very pernicious, starting uncontrolled oxidative falls that harm cell layers and other cell segments bringing about oxidative pressure and in the end cell death. This survey will concentrate on ROS creation and control during dry spell worry with features on the flagging parts of ROS age and activity (Maria, 2008).

Increase of CO₂ during drought stress

In some species of plant, the carbon dioxide concentration increases during photosynthesis gas exchange. Increased [CO₂] since the beginning of the 18th century has been postulated to influence climate causing a rise in atmospheric temperature and increased frequency of droughts around the world (IPCC 2001). This phenomenon may have a significant effect on plant growth and species distribution around the world. The response of C3 species to increased [CO₂] may be more positive than that of C4 species because the photosynthetic rate of C3 species increases by approximately 58% due to doubled [CO₂]. However, in C4 species, the photosynthesis is nearly saturated under recent ambient [CO₂]. On the other hand, in conditions of higher temperature and drought, C4 species have been predicted to be more favoured than C3 species. This is due to the CO₂ concentrating mechanism (CCM) in C4 species enables the plants to maintain CO₂ assimilation rate when stomatal conductance is lower in limited water availability. It has been suggested that increased [CO₂] will increase water use efficiency (WUE) of C3 species because it causes a reduction in transpiration rate and an increase in the CO₂ assimilation rate of the plants. In C4 species, the positive effect of increased [CO₂] on photosynthesis may be pronounced under drought conditions (Mittler., 2016). However, a few recent papers have reported that elevated [CO₂] has increased the growth of several C4 kinds of grass even under well-watered conditions. The fertilizer effects of elevated [CO₂] on C4 species is not well understood, even though evidence indicates that CO₂ enrichment increased leaf P_n , and reduced transpiration rate may cause an increase in P_n of C4 species by increasing leaf temperature. Increased [CO₂] has also been predicted to have a positive effect on plants grown under drought stress because CO₂ enrichment may increase osmotic adjustment (OA). An increase in photosynthesis due to elevated [CO₂], especially during the beginning of the drought, may improve solute accumulation such as sugars and organic acids required for an osmotic adjustment. Studies in poplar and *Quercus robur* indicated an increase of OA due to double [CO₂]. These studies have suggested that C3 species may obtain more benefits of CO₂ enrichment under drought stress, even though under more frequent and severe drought C4 species have been predicted to achieve benefit more than C3 species. However, how far C3 and C4 species gain advantages of increased [CO₂] under drought stress has not been resolved. Therefore, the investigation of the response of C3 and C4 species to increased [CO₂] either under well-watered or water-stressed conditions is still needed (Demidchik, 2015).

The effect in RuBP during drought stress

The photosynthesis rate also depends upon the RuBP and it is directly proportional to the photosynthesis if RuBP is more or the supply is more it will directly affect the net photosynthesis and if the RWC decreased then the reaction occurring between the RuBP to 3-PGA also get affected or reduce. This RuBP synthesis and its content rely on the PCR cycle. Under this drought stress condition, the chloroplast starts to reduce also desiccation occurs inside the chloroplast. Drought stress acidifies the stroma within the chloroplast as a result rubisco activity inhibits. Besides, the product like starch and sucrose their ratio decreases under this circumstance (Bogeat et al., 2007). Plants generally lose their chlorophyll. As we, all know drought stress inhibits photosynthetic activities due to an imbalance between light absorption and its utilization. The decrease in the regulation of photosynthetic II activity because of imbalance or disturbance in developing the electron resulting in changes occur in quantum yield. These changes induce the chloroplast in the leaves during drought stress as a result dissipation of extra light energy in the PSII core and antenna, it started to create active oxygen species, which are actively dangerous and harmful and under these stress condition formation of superoxide radicals starts. However, not only the chloroplast affected also the thylakoid membrane are also damaged or disorganized. These radicals have a significant effect on the structure of DNA, amino acids and lipid peroxidase and the most sensitive macromolecules are affected by these ROS (Flexas et al., 2009).

The response of abscisic acid to drought stress

The plant hormone ABA is produced de novo under water deficit conditions and plays a major role in response and tolerance to dehydration. ABA is synthesized from xanthophylls via violaxanthin, xanthoxin and ABA-aldehyde (C-40 pathway). The conversion of violaxanthin to xanthoxin is the rate-limiting step in ABA biosynthesis under drought stress. The involvement of drought-induced ABA and ethylene in shoot and root growth is still a controversial subject. Under the drought condition in response to a decrease in leaf turgor or the water potential the stomata close. As all know, ABA induces the stomata closure resulting in total carbon dioxide uptake. Also, the decline in intercellular CO₂ following stomatal closure induces a downregulation of photosynthetic machinery to match the available carbon substrate (Kumari & Kumar, 2020). The amount of ABA in xylem sap can increase substantially as a function of reduced water availability in the soil and this might result in an increased ABA concentration in different compartments of the leaf. reported that stressing *Vicia faba* roots could change ABA concentrations at the guard cell apoplast and that the apoplastic guard cell ABA concentration

correlated with changes in stomatal aperture more effectively than did the guard cell symplastic fraction (Meyer & Genty, 1998). These studies indicate that apoplastically facing guard cell ABA receptors seem to be important in the responses to stress signals experienced by plants. Increases in the xylem sap ABA and leaf ABA were correlated with reduced stomatal conductance under partial root drying conditions in grapevines.

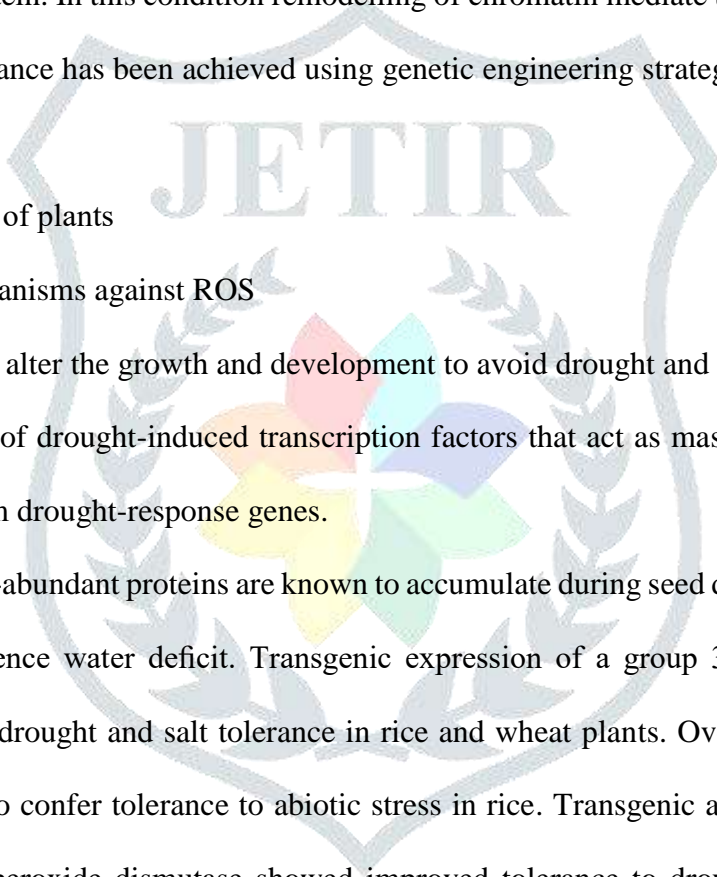
Antioxidant metabolism

Reactive oxygen species are generated due to metabolic perturbation of cells, and these cause cell damage and death. While mechanisms to prevent the generation of ROS have been mentioned earlier, an important adaptive mechanism consists of their effective scavenging when these harmful species do arise. Antioxidant substrates like ascorbate, α -tocopherol and carotenoids and antioxidant enzymes like superoxide dismutase, catalase, ascorbate peroxidase and glutathione reductase exist in cell organelles and the cytoplasm and play an important role in detoxifying these reactive species. Methionine sulfoxide reductases are another class of antioxidant enzymes that play a role in preventing damage to proteins due to ROS generation in plastids. These enzymes use thioredoxin to reduce the methionine sulfoxide residues generated in proteins due to oxidative stress (Ding et al., 2013).

Adaptation to drought stress

Drought stress, especially in the tropics, is accompanied by high-temperature stress, and the responses of crops to a combination of these two stress factors appear to differ from the responses to either of the stresses applied singly. Hence, yield responses of crop plants when exposed to abiotic stress combinations may differ from individual stress exposures. Besides, climate change-induced higher temperatures are predicted to increase the water requirements of crops. Exploiting the genetic variability available in crop species in adjusting to climate change may be a useful strategy for identifying traits contributing to improved tolerance to a combination of stresses expected to occur due to climate change. For example, pearl millet varieties have shown adaptation to persistent drought as well as high temperatures in the Sahel region (Niger) of Africa. Changes in morphological and phenological characteristics (flowering time, plant height and spike length) in varieties sampled in 2003, during which drought and high temperatures prevailed as compared to the same varieties sampled in 1976 when such stress situations did not occur, showed a significant shift in adaptive traits (Aekerson et al., 1977). The varieties flowered slightly earlier and had shorter spikes in 2003 than in 1976, suggesting that selection for these traits occurred in the face of environmental change over this period. Two genes, PHY and PgMADS11, that play

a role in flowering time regulation were found to show polymorphism, which could have arisen in response to selection. In the context of climate change, a shorter life cycle may mitigate the effect of climate change by allowing flowering and seed production in stressed environments. Similarly, there would be a large number of genes involved in different adaptive processes occurring in response to unpredictable stresses arising due to climate change, which could be mined by comparative studies on genotypes adapted to different environments. A various advancement is made to know how plants affected by drought stress and how the plants function during the affected period and as a result different enhancement is there to prevent the plant from any physiochemical and biochemical injury. During stress plant, readily regulate gene expression, which in turn complicate regulation at the level of RNA and protein. In this condition remodelling of chromatin mediate the response to cope up with this situation. Drought tolerance has been achieved using genetic engineering strategies to improve (Siddique et al., 2016)

- 
- (i) water-use efficiency of plants
 - (ii) cell protection mechanisms against ROS
 - (iii) hormonal balance to alter the growth and development to avoid drought and
 - (iv) alter the expression of drought-induced transcription factors that act as master switches in regulating a large number of downstream drought-response genes.

Late embryogenesis-abundant proteins are known to accumulate during seed desiccation and in vegetative tissues when plants experience water deficit. Transgenic expression of a group 3 LEA protein from barley (HVA1) showed improved drought and salt tolerance in rice and wheat plants. Overexpression of trehalose or polyamines was also seen to confer tolerance to abiotic stress in rice. Transgenic alfalfa plants overexpressing the antioxidant enzyme superoxide dismutase showed improved tolerance to drought stress. Transgenic rice plants overexpressing the isopentenyl transferase (IPT) gene, which plays a role in cytokinin biosynthesis, showed increased expression of brassinosteroid-related genes and repression of jasmonate-related genes. Besides alterations in hormone homeostasis, the transgenic rice plants also showed a change in source-sink relationships and a stronger sink capacity when subjected to water limitation (Farooq et al., 2009). Although transgenic technologies provide a targeted approach for improving drought tolerance, the transgenic plants are often tested under ‘unnatural’ stress conditions and it is not clear whether they would also give rise to better yields under field stress conditions. However, such studies are important as they indicate genes that could serve as potential

candidates for improving stress tolerance in crops because the slow progression of dehydration that is seen in the field does not lead to drastic changes in gene expression that are observed in potted plants (He et al., 2020).

Conclusion

Drought stress resistance and resilience are basic perspectives for the existing pattern of plants. As the dirt water begins draining, plentiful and profound root frameworks went with the support of the leaf surface zone are the traits of drought-resistant plants. Ecological prompts are starting to develop. The premier test in improving the harvest profitability sooner rather than later is to distinguish atomic occasions for better comprehension of how to improve dry spell resilience. During the most recent 10 years, numerous dry spell prompted qualities have been cloned in an assortment of plants. The transcriptional administrative areas of dry season actuated qualities ought to be examined to comprehend the declaration of these qualities submerged deficit. Such investigations are to be reached out to the entire plant level and the effect of quality articulation under dry season on a few plant metabolic Physiological, Biochemical and Molecular reactions to dry spell worry in higher plant forms is to be evaluated. The inevitable pragmatic use of these investigations ought to be coordinated toward the designing of a few overall nourishment crops with expanded dry spell pressure resilience. However, nowadays various advancements are there to suppress the effects of drought and avoid injury to the plants. Many technologies are helping the plants to cope up with this drought stress new varieties are there which can easily withstand this drought condition as if some plants are there which needed very low water concentration for their growth and can easily grow.

Author Contribution

Priyanka Aley and Prasann Kumar contributed equally to this work.

Acknowledgement

P.A and P.K gratefully acknowledge the support provided by Lovely Professional University, Jalandhar.

Conflict of Interest

The authors state that they have no interests in conflicts.

List of Abb.

ABA- Absciscic acid; ATP- Adenosine Tri-phosphate; Chl.- Chlorophyll; CO₂- Carbon dioxide

ROS- Reactive oxygen species; RUBP- Ribulose 1,5- biphosphate; NADPH- Nicotinamide Adenine Dinucleotide

References

- Ackerson, R. C., Krieg, D. R., Haring, C. L., & Chang, N. (1977). Effects of Plant Water Status on Stomatal Activity, Photosynthesis, and Nitrate Reductase Activity of Field Grown Cotton 1. *Crop Science*, 17(1), 81-84.
- Bogeat-Triboulot, M. B., Brosché, M., Renaut, J., Jouve, L., Le Thiec, D., Fayyaz, P., ... & Dreyer, E. (2007). Gradual soil water depletion results in reversible changes of gene expression, protein profiles, ecophysiology, and growth performance in *Populus euphratica*, a poplar growing in arid regions. *Plant physiology*, 143(2), 876-892.
- Briney, Amanda. (2020). Drought Causes, Stages, and Problems. Retrieved from <https://www.thoughtco.com/drought-causes-stages-and-problems-1434940>.
- Chaves, M. M., Maroco, J. P., & Pereira, J. S. (2003). Understanding plant responses to drought—from genes to the whole plant. *Functional plant biology*, 30(3), 239-264.
- Chaves, M. M., & Oliveira, M. M. (2004). Mechanisms underlying plant resilience to water deficits: prospects for water-saving agriculture. *Journal of experimental botany*, 55(407), 2365-2384.
- Chaves, M. M., Pereira, J. S., Maroco, J., Rodrigues, M. L., Ricardo, C. P. P., Osório, M. L., ... & Pinheiro, C. (2002). How plants cope with water stress in the field? Photosynthesis and growth. *Annals of botany*, 89(7), 907-916.
- Chaves, M. M. (1991). Effects of water deficits on carbon assimilation. *Journal of experimental Botany*, 42(1), 1-16.
- Demidchik, V. (2015). Mechanisms of oxidative stress in plants: from classical chemistry to cell biology. *Environmental and experimental botany*, 109, 212-228.
- Ding, Y., Tao, Y., & Zhu, C. (2013). Emerging roles of microRNAs in the mediation of drought stress response in plants. *Journal of experimental botany*, 64(11), 3077-3086.
- Edwin Powell Hubble, (2011). *The Nature of Science*, 1954, "Equipped with his five senses, man explores the universe around him and calls the adventure Science." Sunday, March
- Farooq, M., Wahid, A., Kobayashi, N., Fujita, D. B. S. M. A., & Basra, S. M. A. (2009). Plant drought stress: effects, mechanisms and management. *Sustainable agriculture*, 153-188.20, 2011
- Flexas, J., Bota, J., Loreto, F., Cornic, G., & Sharkey, T. D. (2004). Diffusive and metabolic limitations to photosynthesis under drought and salinity in C3 plants. *Plant biology*, 6(3), 269-279.
- Flexas, J., Gallé, A., Galmés, J., Ribas-Carbo, M., & Medrano, H. (2012). The response of photosynthesis to soil water stress. In *Plant Responses to Drought Stress* (pp. 129-144). Springer, Berlin, Heidelberg.
- Grassi, G., & Magnani, F. (2005). Stomatal, mesophyll conductance and biochemical limitations to photosynthesis as affected by drought and leaf ontogeny in ash and oak trees. *Plant, Cell & Environment*, 28(7), 834-849.
- He, J., Chua, E. L., & Qin, L. (2020). Drought does not induce crassulacean acid metabolism (CAM) but regulates photosynthesis and enhances nutritional quality of *Mesembryanthemum crystallinum*. *Plos one*, 15(3), e0229897.
- Lawlor, D.W., & Cornic, G. (2002). Photosynthetic carbon assimilation and associated metabolism concerning water deficits in higher plants. *Plant, Cell & Environment* 25, 275–294.

- Maria Helena Cruz de Carvalho (2008) Drought stress and reactive oxygen species, *Plant Signaling & Behavior*, 3:3, 156-165,
- Meyer, S., & Genty, B. (1998). Mapping intercellular CO₂ mole fraction (C_i) in *Rosa rubiginosa* leaves fed with abscisic acid by using chlorophyll fluorescence imaging: significance of C_i estimated from leaf gas exchange. *Plant Physiology* 116, 947–957.
- Mittler, R. (2006). Abiotic stress, the field environment and stress combination. *Trends in Plant Science*, 11, 15–19.
- Ayako Miyazaki, Nagoya University, Plant growth enhanced through promotion of pore opening. MARCH 27, 2014,
- Pinheiro, C.,, Chaves, M.M. & Ricardo, C.P. (2001). Alterations in carbon and nitrogen metabolism induced by water deficit in the stems and leaves of *Lupinus albus* L. *Journal of Experimental Botany*, 52, 1063–1070.
- Kumari, P., & Kumar, P. (2020). *Trichoderma* fungus in mitigation of rhizosphere arsenic: with special reference to biochemical changes. *Plant Archives*, 20(2), 3512-3517.
- Khan, A., & Zinta, G. (2016). Drought stress and chromatin: An epigenetic perspective. In *Drought Stress Tolerance in Plants, Vol 2* (pp. 571-586). Springer, Cham.
- Siddique, Z., Jan, S., Imadi, S. R., Gul, A., & Ahmad, P.(2016). Drought stress and photosynthesis in plants. *Water Stress and Crop Plants*, 1–11.
- Ullah, A., Sun, H., Yang, X., & Zhang, X. (2017). Drought coping strategies in cotton: increased crop per drop. *Plant biotechnology journal*, 15(3), 271-284.
- Zhibo Wang, Guofang, Li., Hanqing Sun, Li Ma., Yanping, Guo., Zhengyang Zhao, Hua Gao, Lixin Mei, *Biology Open* 2018 7: bio035279 doi: 10.1242/bio.035279 Published 22 November 2018