Synthesis and study of Drug likeness property of "(E)-3-Substituted phenyl-1-Piperidino-2-Propen-1-one Cinnamamide

Suryakant B. Borul* and Santosh V. Agarkar

*Department of Chemistry, Late Ku. Durga K. Banmeru Science College, Lonar Pin 443302 Dist Buldana M.S.

Abstract: Cinnamamides constitute an important class of compounds with a variety of biological properties, such as central nervous system depressant, anticonvulsant, muscle relaxant, antiallergic, antineoplastic, antitumor, anesthetic, analgesic and anti-infective activities and anti-infective activities, etc. In the agrochemical field, insecticidal, their avian repellent, herbicidal activities, and several excellent cinnamamide are fungicides. Inspire of wide range of their applications and very less attention is paid towards the synthesis of cinnamamides derivatives containing heterocyclic moiety. In present work synthesized "(E)-3-Substituted phenyl-1-Piperidino-2-Propen-1-one cinnamamide" compounds before the antimicrobial screening tests, compounds under the study of drug likeness properties by using data visualization and analysis tool for chemical and biological data. The data obtained in drug likeness study is useful for selection of synthesized compounds for antimicrobial screening test.

Keywords:- Synthesis, Piperidino-Cinnamamides, Druglikeness properties.

I. INTRODUCTION

In today's technical era researchers are because to minimize expenseful work related with time, many and energy by using advance technique in various field. Similarly in drug design, Drug likeness concept helps to optimize pharmacodynamics and pharmaceutical properties, such as solubility, chemical stability, bioavailability, and distribution profile. Drug likeness is a qualitative concept used in drug design for how druglike a substance is with respect to factors like bioavailability. It is a model of various molecular properties and structural features which identify the molecule can be a potential of drug or not. Drug likeness is a broad term used to define absorption distribution metabolism excretion and toxic (ADMET) properties of a drug molecule. It is estimated from the molecular structure before the substance is even synthesized and tested. Drug-likeness rules are set of guidelines for the structural properties of compounds, used for fast calculation of drug like properties of a molecule. Now a day's Several Cinnamamides and their derivatives were received much more attention due to variety of activities such as in medicinal field, insecticidal, herbicidal, CNS depressant, antitumor, bird repellent, anesthetic, analgesic etc. Cinnamamides may be used as an intermediate or precursor in many organic syntheses and pharmaceutical formulations. After going through the detail literature survey it was observed that there is no evidence for the use of simple Wittig reaction in the synthesis of Cinnamamides. H₂O is demonstrated to be an excellent medium for the Wittig reaction employing ylides and aldehydes. Although the solubility in water appears to be an unimportant characteristic in achieving good chemical yields. The rate of Wittig reactions in water is unexpectedly accelerated. Due to wide range of such applications Cinnamamides and their derivatives acquires a great value in various fields. In present work synthesized "(E)-3-Substituted phenyl-1-Piperidino-2-Propen-1-one cinnamamide" compounds before the antimicrobial screening tests, compounds under the study of drug likeness properties by using data visualization and analysis tool for chemical and biological data. The data obtained in drug likeness study is useful for selection of synthesized compounds for antimicrobial screening test.

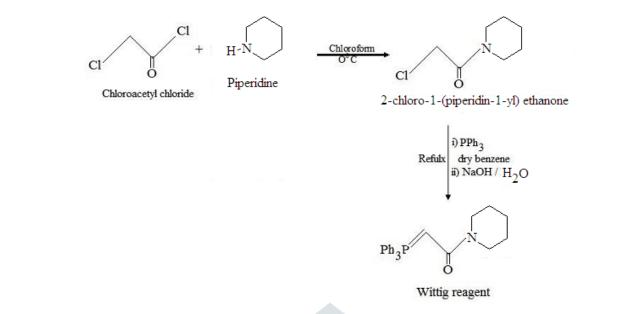
II. METHOD AND MATERIALS

All reagents and solvents were procured from high quality chemicals. Progress of the reactions was monitored by Thin Layer Chromatography. The synthesized compounds were purified by using column chromatography and identity of compounds was confirmed by Melting Points, Elemental analysis, I.R., ¹H NMR, ¹³C NMR and Mass spectral data.

The IR spectra were recorded on Perkin Elmer spectrometer and 1HNMR spectra were recorded on Varian; USA makes Mercury plus 400 MHz, NMR Spectrometer by using $CDCl_3$ with TMS as internal standard. H NMR Spectrometer by using $CDCl_3$ with TMS as internal standard.

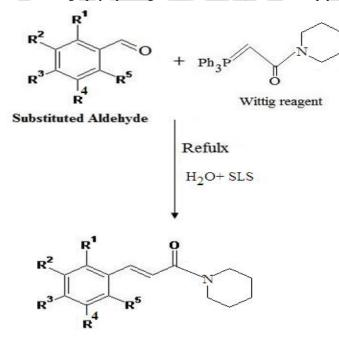
Part-I:-Preparation of Wittig Reagent:

Chloroacetyl chloride (0.1M) was added to the (0.1M) solution of piperidine in Chloroform at 0°C with constant stirring for 30 minutes. The reaction mixture was stirred at room temperature for 20 minutes and then washed with 10% Na₂CO₃ solution, the organic layer was separated and dried over Na₂SO₄, then evaporated to about 1/3rd volume and chloracetamide was collected as yellowish liquid. This liquid was added to the stirred solution of triphenyl phosphine in dry benzene and refluxed for 03 hours. White crystalline solid was obtained; it was dissolved in dry benzene (90ml) and water (10ml) solution. To this solution 1-2 drops of phenolphthalein indicator were added followed by the addition of 10% NaOH, till the pink color persist. Organic layer was separated, washed with water and evaporated to about 1/3rd volume. Finally, the liquid was scratched with hexane to obtain Wittig reagent.



Synthesis of Piperidino Cinnamamides (Scheme 2):

In a 100 ml round bottom flask, 10 ml H_2O and a pinch of Sodium Lauryl Sulphate (SLS) were taken and flask was equipped with stir bar. To this solution aromatic aldehyde was added and the reaction mixture was stirred for 10 minutes at the room temperature. Then 01 g of Wittig reagent was added with constant stirring and the reaction mixture was refluxed for 3-4 hours. The progress of reaction was monitored by thin layer chromatography. After completion of reaction, crude product was filtered off and purified by column chromatography by using silica (mesh 160) to obtained piperidino Cinnamamides (IIa-IIj).



III. RESULTS AND DISCUSSION

Piperidino cinnamamides (IIa-IIj) were prepared by simple, convenient and green reaction pathway and the representative compounds were characterized by suitable techniques and the results were discussed as fallows. **Table-1:-Substituted aromatic aldehydes used in the synthesis of Cinnamamides**

Sr. No.	Entries	R1	R2	R3	R4	R5
1	IIIa	Н	Н	Н	Н	Н
2	IIIb	Н	Н	OMe	Н	Н
3	IIIc	Н	OMe	OMe	Н	Н
4	IIId	Н	OMe	OMe	OMe	Н
5	IIIe	Н	-O-CH ₂ -O-		Н	Н
6	IIIf	NO ₂	Н	Н	Н	Н
7	IIIg	Н	Н	Cl	Н	Н
8	IIIh	Н	Н	NO ₂	Н	Н
9	IIIi	Н	Н	N(Me) ₂	Н	Н
10	IIIj	Н	Н	OH	Н	Н

Sr. No.	Entries	Molecular Formula	Molecular weight	Yield %	M.P. ⁰ C
1	IIIa	$C_{14}H_{17}ON$	215	62	162
2	IIIb	$C_{15}H_{19}O_2N$	245	64	174
3	IIIc	$C_{16}H_{21}O_{3}N$	275	70	186
4	IIId	$C_{17}H_{23}O_4N$	305 64		202
5	IIIe	$C_{15}H_{17}O_{3}N$	259	68	192
6	IIIf	$C_{14}H_{16}O_3N_2$	260	72	160
7	IIIg	C ₁₄ H ₁₆ ONCl	249	52	180
8	IIIh	$C_{14}H_{16}O_3N_2$	260	66	212
9	IIIi	$C_{16}H_{22}ON_2$	258	60	188
10	Шј	$C_{14}H_{17}O_2N$	231	62	184

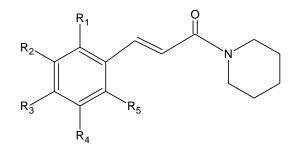
Table-2:- Characteristics data for synthesized Cinnamamides

Table-3:-Elemental analysis of synthesized compounds-

Sr. No.	Entries	Molecular Formula	Mol. Wt.	% C	% H	% 0	% N	% Cl
1	IIIa	C ₁₄ H ₁₇ ON	215	78.10 (78.14)	7.96 (7.91)	7.43 (7.44)	6.51 (6.51)	
2	IIIb	$C_{15}H_{19}O_2N$	245	73.44 (7 <mark>3.47</mark>)	7.81 (7.76)	13.04 (13.06)	5.71 (5.71)	
3	IIIc	$C_{16}H_{21}O_{3}N$	275	69.79 (69.82)	7.69 (7.64)	17.43 (17.45)	5.09 (5.09)	
4	IIId	$C_{17}H_{23}O_4N$	305	66.86 (66.89)	7.59 (7.54)	20.96 (20.98)	4.59 (4.59)	
5	IIIe	$C_{15}H_{17}O_{3}N$	259	69.48 (69.50)	6.61 (6.56)	18.51 (18.53)	5.40 (5.41)	
6	IIIf	$C_{14}H_{16}O_3N_2$	260	6 <mark>4.60</mark> (6 <mark>4.62)</mark>	6.20 (6.15)	18.44 (18.46)	10.76 (10.77)	
7	IIIg	C ₁₄ H ₁₆ ONCl	249	67 <mark>.3</mark> 3 (67.33)	6.46 (6.41)	6.41 (6.41)	5.61 (5.61)	14.20 (14.23)
8	IIIh	$C_{14}H_{16}O_3N_2$	260	64.60 (64.62)	6.20 (6.15)	18.44 (18.46)	10.76 (10.77)	
9	IIIi	C ₁₆ H ₂₂ ON ₂	258	74.38 (74.42)	8.58 (8.53)	6.19 (6.20)	10.84 (10.85)	
10	IIIj	$C_{14}H_{17}O_2N$	231	72.70 (72.73)	7.41 (7.36)	13.83 (13.85)	6.06 (6.06)	

In bracket calculated percentages of element.

Drug likeness properties of (E)-3- substituted phenyl-2-piperidino-2-propen-1-one cinnamamides (IIIa-IIIj)-



General structure of piperidino cinnamamides (IIIa-IIIj)

Table :-4- Drug likeness	properties of piperidino	cinnamamides (IIIa-IIIj):
		·

Entry	Molecular Formula	Mol. Wt.	Drug Likeliness Value	Drug Score	Health Hazards/ Risk Property	
IIIa	$C_{14}H_{17}ON$	215	-0.93	0.57	No risk	
IIIb	$C_{15}H_{19}O_2N$	245	0.53	0.35	Irritant, Reproductive effect	
IIIc	$C_{16}H_{21}O_{3}N$	275	2.26	0.85	No risk	
IIId	$C_{17}H_{23}O_4N$	305	3.43	0.86	No risk	
IIIe	$C_{15}H_{17}O_{3}N$	259	0.47	0.41	Reproductive effect	
IIIf	$C_{14}H_{16}O_3N_2$	260	-6.57	0.45	No risk	
IIIg	C ₁₄ H ₁₆ ONCl	249	1.17	0.72	No risk	
IIIh	$C_{14}H_{16}O_3N_2$	260	-9.85	0.45	No risk	
IIIi	$C_{16}H_{22}ON_2$	258	-4.1	0.16	Mutagenic, Tumorigenic	
IIIj	$C_{14}H_{17}O_2N$	231	0.57	0.75	No risk	

The Spectroscopic data- The Spectroscopic data as IR, 1H NMR and Mass spectra of representative compounds of piperidino cinnamamides (IIIa-IIIj) series were recorded are as follows-

IIIa=(E)-3- phenyl-1-piperidino-2-propen-1-one Cinnamamides-

IR spectra: (KBr) λmax (cm⁻¹)1607cm⁻¹(-C=C-, olefinic), 1595;

1H NMR-(400 MHz, CDCl3, δ ppm) 1.2(m), (2H), CH₂; 1.4(m), (4H) CH₂; 3.4(t), (4H), 2CH₂-N; 6.8(d), (1H), (CH=CHCO), J=15.94 HZ; 7.2(d), (1H), (CH=CH-Ar) J=15.94 HZ; 7.2-7.5(m), (5H), (Ar-H).

Mass: m/z (%): 215.13 (100) (M)+, 216.0 (15.50).

IIIb- =(E)-3-(p-methoxyphenyl)-1-piperidino-2-propen-1-one Cinnamamides-

IR spectra : (KBr) λmax (cm⁻¹) 1685, 1600;

1H NMR-(400 MHz, CDCl3, δ ppm))- 1.2(m),(2H), CH₂; 1.4(m), (4H) CH₂; 3.4(t), (4H), 2CH₂-N; 6.8(d), (1H), (CH=CHCO), J=15.94 HZ; 7.0(d), (1H), (CH=CH-Ar) J=15.94 HZ; 7.2-7.5(m), (4H), (Ar-H); 3.2(s), (3H), (-O-CH₃).

Mass: m/z (%): 245.15 (100) (M)+, 246.14 (16.59).

IV. CONCLUSIONS

The percentage yield of this compounds of series ranged from 52% to 72%, the highest percentage yield is 72% of compound (E)-3-(o-nitrophenyl)-1-piperidino -2-propen-1-one. The molecular weight range of this series (III) is 215 to 305, the highest the molecular weight compound is (E)-1-piperidino-3-(3, 4, 5-trimethoxy phenyl)-2-propen-1-one (305).

The melting point range of this series is 160°C to 212°C, the highest melting point is 212°C of compound (E)-3-(pnitrophenyl)-1-piperidino-2-propen-1-one. On the basis of analytical data, chemical properties and spectral analysis the structure of the compounds piperidino cinnamamides are assigned.

The compounds IIIa, IIIc, IIId, IIIf, IIIg, IIIh and IIIj showed good drug likeness and also have good drug score. The good drug likeness of these compounds is due to presence of methoxy, nitro and chloride functional group of molecule. These compounds does not shows any toxicity risk and health hazards. The compounds IIIb, IIIe, and IIIi showed poor drug likeness and minimum drug score. These compounds showed toxicity risk and health hazards like tumorigenic, mutagenic, irritant and reproductive effects.

REFERENCE

- 1. Bhardwaj, R. K., Glaeser, H., Becquemont, L., Klotz, U., Gupta, S. K. and Fromm, M. F. "Piperine, a major constituent of black pepper, inhibits human P-glycoprotein and CYP3A4", J. Pharmacol. Exp. Ther. 302, 2, (**2002**): 645-650.
- 2. Atal, C. K., Dubey, R. K. and Singh, J. "Biochemical basis of enhanced drug bioavailability by piperine: evidence that piperine is a potent inhibitor of drug metabolism", J. Pharmacol. Exp. Ther. 232, 1 (1985): 258-262.
- 3. Kanekar, D. S. and Deodar, K. D., CNS depressant activity by some N, N dialkyl Cinnamamides, J. Indian Chem. Soc. LX (1983): 877-881.
- Reddy, P. A., Woodward, K. E., McIlheran, S. M., Hsiang, B. C., Latifi, T. N., Hill, M. W., Rothman, S. M., Ferrendelli, J. A.and Covey, D. F. Synthesis and Anticonvulsant Activities of 3, 3-Dialkyl- and 3-Alkyl-3-benzyl-2-piperidinones (δ-Valerolactams) and Hexahydro-2Hazepin-2-ones (ε-Caprolactams), J. Med. Chem. 40 (1997): 44-49.
- 5. Baikenova, G. G., Abdulina, G. A., Gazaliev, A. M., Fazylov, S. D. and Kudaibergenova, S. Z. Synthesis and Antimicrobial Activity of Anabasine, Piperidine and Morpholine Dithiocarbamates, Pharma. Chem. J. 38 (2004): 19-20.
- Matthew, W. H., Reddy, P. A., Douglas, F. C. and Steven, M. R. Inhibition of Voltage-Dependent Sodium Channels by the Anticonvulsant γ- Aminobutyric Acid Type A Receptor Modulator, 3-Benzyl-3-Ethyl-2-Piperidinone, J. Pharmacol. Exp. Ther. 285 (1998): 1303-1309.
- 7. Carlotti, M. E., Sapino, S., Ugazio, E., Peira, E., Vione, D. and Minero, C. Photostability of Ferulic Acid and Its Antioxidant Activity Against Linoleic Acid Peroxidation, J. Dispers. Sci. Technol. 29, (2008): 629-640.

- 8. Kartritzky, A. R. and Fan, W. The chemistry of benzotriazole. A novel and versatile synthesis of 1-alkyl-1-aryl-1-(alkylamino) or 1- amido-substituted and of 1, 2, 6-trisubstituted piperidines from glutaraldehyde and primary amines or monosubstituted hydrazines, J. Org. Chem. 55 (**1990**): 3205-3209.
- 9. Uetrecht, J. Prediction of a new drug's potential to cause idiosyncratic reactions, Current Opinion in Drug Discovery & Development 4, 1, (2001): 55-59.
- 10. Duke, J. A., Duke, P. A. K. and du Cellier, J. L. Duke's, Handbook of Medicinal Plants of the Bible.CRC Press Taylor and Francis Group; Boca Raton, FL, USA. (2008): 552.
- Tingjun, Hou, Sheng, Tian, Junmei, Wang, Youyong, Li and Xiaojie, Xu. Reported, Drug-likeness Analysis of Traditional Chinese Medicines: Prediction of Drug-likeness Using Machine Learning Approaches Mol., Pharmaceutics 9 (2012): 2875-2886.
- 12. Narasimhan, B., Belsare, D., Pharande, D., Mourya, V. and Dhake, A. Esters, amides and substituted derivatives of cinnamic acid: synthesis, antimicrobial activity and QSAR investigations, Eur J Med Chem. 39 (2004): 827-834.
- 13. Walters, W. Patrick, Murcko, Ajay A. and Murcko, Mark A. reported Recognizing molecules with drug-like properties., Current Opinion in Chemical Biology journal, August 3, 4 (**1999**): 384-387.
- 14. Watkins, R. W., Lumley, J. A., Gill, E. L.; Bishop, J. D.; Langton, S. D., Mac Nicoll, A. D., Price, N. R. and Drew, MGB. Quantitative structure-activity relationships (QSAR) of cinnamic acid bird repellents, Journal of Chemical Ecology 25 (1999): 2825-2845.
- Saxena, H. O., Faridi, U., Srivastava, S., Kumar, J. K., Darokar, M. P., Luqman, S., Chanotiya, C. S., Krishna, V., Negi, A. S. and Khanuja, S. P. S. Gallic acid-based indanone derivatives as anticanceragents, Biorg. Med. Chem. Lett. 18 (2008): 3914-3918.
- 16. Gawande, M. B., Bonifacio, V. D. B., Luque, R., Branco, P. S. and Varma, R. S. Benign by design: Catalyst-free in-water, on-water green chemical methodologies in organic synthesis, Chem. Soc. Rev. 42 (2013): 5522-5551.
- 17. Akindele, A. J. and Adeyemi, O. O. Anti-inflammatory activity of aqueous leaf extracts of Bysorcarpus coccineus, Fitoterapia 78 (2007): 25-28.
- 18. Anamul Haque, Ronok Zahan, Laizuman Nahar, Ashik Mosaddik, Ekramul Haque, Anti-inflammatory and insecticidal activities of Synedrella nodiflora, Molecular & Clinical Pharmacology, 2(2), (2012): 60-67.
- 19. Hou, T., Li, Y., Lio, N. and Xu, X. synthesized the 3, 4-(Methylenedioxy) cinnamoyl piperidide, J. Mol. Model 6 (2000): 438-445.
- Yoya, G. K., Bedos-Belval, F., Constant, P. and Duran, H. Synthesis and evaluation of a novel series of pseudo-cinnamic derivatives as antituberculosis agents. Bioorg Med Chem Lett. 19 (2009): 341-343.

