Synthesis and structure elucidation of N, N-diethyl-2-(2-methoxyphenyl)-2- oxoethaneselenoamide using modern Analytical techniques

Kumar Binod Shankar¹, Jamatsing Darbarsing Rajput², Vijendra Yadav³

¹ Malwanchal University, Indore, M.P., India

² Malwanchal University, Indore, M.P., India

³ Rabindranath Tagore University, Bhopal, M.P., India

Binod_b2003@yahoo.com, vijendra.yad@gmail.com

Abstract

In the present investigation of synthesized N,N-diethyl-2-(2-methoxyphenyl)-2-oxoethaneselenoamide involving one stage in which attacking of Selenium into carbonyl group followed by condensation reaction with amine and removal of hydroxyl group from desired Selenium compound. This Selenium compound is further confirmed by NMR, Mass, IR, UV and Elemental analysis.

Keywords: Organic ligand containing N'N-Diethyl selenium compound, IR, ¹H NMR, ¹³C NMR, ⁷⁷Se NMR, XRD and Mass spectrum.

1. Introduction

Analysis of drugs in analytical chemistry makes it possible to separate chemical components obtained from both natural and artificial sources, estimate their concentrations, and quantify their quantities. Compounds of this kind often include one or more chemicals in addition to the other ingredients. The qualitative and quantitative analysis processes are the initial steps in the analytical chemistry process. When analysing a compound, quantitative analysis is being used to determine the total number of components present, whereas qualitative analysis is being used to estimate the number of samples that can be collected. As an example, the evaluation of a wide variety of substances or goods is crucial for the research of pharmaceuticals since it involves the analysis of the life of the substances or products. As seen by the flow of new medications into the market and the increase in their availability, drugs are in great demand. The newly created drugs are made up of either new types of current pharmaceuticals or modified versions of pharmaceuticals that are already in the market. These drugs are detailed in connection to pharmaceuticals that are now on the market as well as medications that are listed in the pharmacopoeia. In the drug development process, pharmacopoeia was utilised to report on the best therapeutic agents to remove from the market based on their efficacy. While a pharmaceutical compound is being developed, it is possible that certain pharmacopoeias will not contain its analytical profile of the medication. To this end, it is critical that the appropriate analytical techniques should be in place prior to beginning the development of innovative drugs.

With this selenium compound synthesis selective compound of selenium (N'N-Diethyl selenium compound), we are going to synthesize selectively desired selenium compound and structure elucidation/analysis will be done by using modern analytical techniques with the graphical/spectroscopic representation.

All synthetic as well as analysis details are summarized;

1. Structure of N'N-Diethyl Selenium compound

Structure of N, N-diethyl-2-(2-methoxyphenyl)-2- oxoethaneselenoamide [a Selenium compound]

2. Experiment

As a part of our effort towards the synthetic application of selenium dioxide, in this chapter we report the synthesis of α -selenoamidation starting from aryl methyl ketones with secondary amines at room temperature without using any catalyst, acid or base

Below is the common route of synthesis of selenium compound.

2.1 General Route of Synthesis of Selenium compound

$$R$$
 + SeO₂ + HN() $\frac{DMSO}{rt, 2-6 h}$ R $\frac{O}{Se}$

Scheme: General Synthesis route of selenium compound

2.2 Plausible mechanism of synthesized Selenium compound

Scheme: Plausible mechanism of Selenium compound

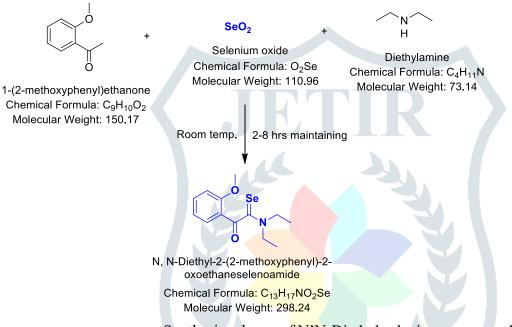
Above Route of synthesis is general scheme for synthesis of selenium compound, here R is variable. If we change R with other functionality, final product will also change. This scheme is very useful for synthesis of many different selenium derivatives.

For consideration of this general scheme we have synthesized specific selenium compound (N'N-Diethyl selenium compound).

After synthesis of N'N-Diethyl selenium compound, we have analyzed the compound using various analytical techniques like ¹H NMR, ¹³C NMR, ⁷⁷Se NMR, Mass spectra and IR.

Below is the summarized study data of N'N-Diethyl selenium compound

2.3 Route of synthesis of N'N-Diethyl selenium compound



Synthesis scheme of N'N-Diethyl selenium compound

2.4 Synthesis procedure of N'N-Diethyl selenium compound

Initially, when 1-(2-Methoxyphenyl)ethanone-1-(2-methoxyphenyl)ethanone, (0.116 mL, 1.0 mmol, 1 equivalent) was treated with selenium dioxide, (110 mg, 1.0 mmol, 1 equivalent) and diethylamine, (0.107 mL, 1.0 mmol, 1 equivalent) at room temperature for 8H the reaction product N,N-Diethyl-2-(2-methoxyphenyl)-2-oxoethaneselenoamide was formed in 30% yield. Our efforts to optimize the reaction by varying the stoichiometry of the amine showed no improvement in the product yield (Table 5.1, entries 2-3). The optimized condition was achieved when the reaction was carried out using dimethyl sulfoxide as the solvent which resulted yield is 80% yield in 2 hr. Further attempts to improve the efficiency of the reaction by varying the amount of amine and using different solvents, provided no significant result.

2.5 Analysis data of N'N-Diethyl selenium compound

Description: Orange solid.

yield: 80%.

Melting point: 113°C-115°C

IR (KBr): 3076, 2982, 2940, 2838, 1637, 1597, 1537, 1437, 1383, 1297, 1281, 1112, 1015, 760 cm⁻¹;

¹**H NMR** (400 MHz, CDCl₃) δ 7.95 (dd, J = 2, 2 Hz, ¹H), 7.48-7.44 (m, ¹H), 7.03- 6.99 (m, ¹H), 6.88 (d, J = 8.4, ¹H), 4.02 (q, J = 6.8 Hz, 2H), 3.75 (s, 3H), 3.47 (q, J = 6.8 Hz, 2H), 1.36 (t, J = 7.2 Hz, 3H), 1.24 (t, J = 6.8 Hz, 3H) ppm;

¹³C NMR (100 MHz, CDCl₃) δ 201.4, 186.2, 157.7, 134.2, 130.7, 123.2, 120.2, 111.3, 54.5, 48.3, 46.3, 11.6, 9.9 ppm;

⁷⁷Se NMR (57.25 MHz, CDCl₃) δ 525.721;

MS (ES+): Molecular formula $C_{13}H_{17}NO_2Se$, molecular weight- 299.04, found m/z 300.2 [M + H]⁺.

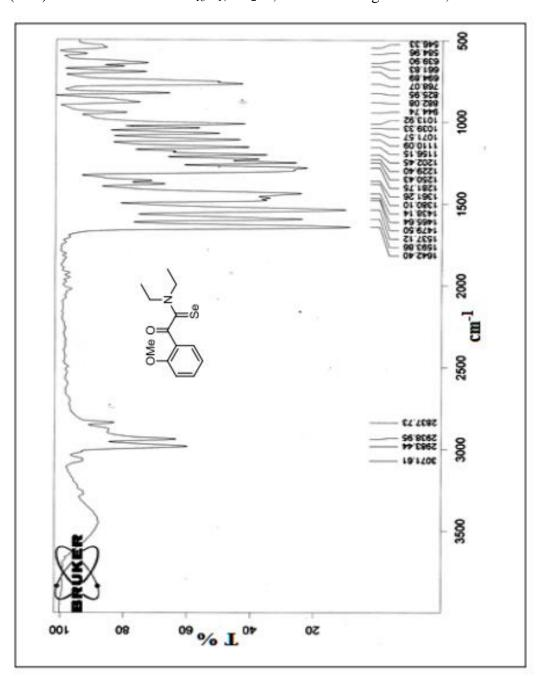


Figure 2.5.1 IR spectrum of N,N-diethyl-2-(2-methoxyphenyl)-2 oxoethaneselenoamide

IR (KBr): 3076, 2982, 2940, 2838, 1637, 1597, 1537, 1437, 1383, 1297, 1281, 1112, 1015, 760 cm⁻¹;

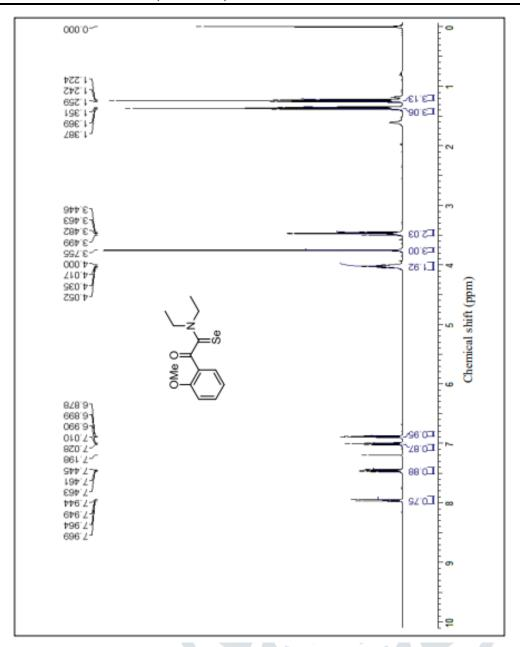


Figure 2.5.2 ¹H NMR (CDCl3, 400 MHz) spectrum of N,N-diethyl-2-(2- methoxyphenyl)-2-oxoethaneselenoamide

 $^{1}H \ NMR \ (400 \ MHz, CDCl_{3}) \ \delta \ 7.95 \ (dd, \ J=2, \ 2 \ Hz, \ ^{1}H), \ 7.48-7.44 \ (m, \ ^{1}H), \ 7.03-6.99 \ (m, \ ^{1}H), \ 6.88 \ (d, \ J=8.4, \ ^{1}H), \ 4.02 \ (q, \ J=6.8 \ Hz, \ 2H), \ 3.75 \ (s, \ 3H), \ 3.47 \ (q, \ J=6.8 \ Hz, \ 2H), \ 1.36 \ (t, \ J=7.2 \ Hz, \ 3H), \ 1.24 \ (t, \ J=6.8 \ Hz, \ 3H) \ ppm;$

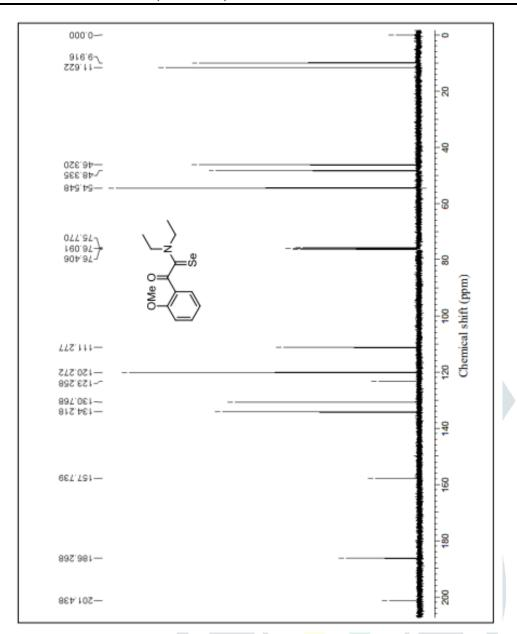


Figure 2.5.3 ¹³C NMR (CDCl3, 100 MHz) spectrum of N,N-diethyl-2-(2- methoxyphenyl)-2oxoethaneselenoamide

¹³C NMR (100 MHz, CDCl₃) δ 201.4, 186.2, 157.7, 134.2, 130.7, 123.2, 120.2, 111.3, 54.5, 48.3, 46.3, 11.6, 9.9 ppm;

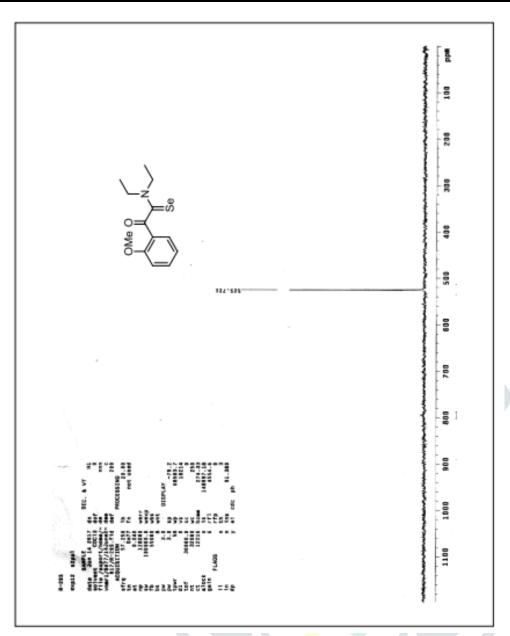


Figure 2.5.4 ⁷⁷Se NMR (CDCl3, 57.25 MHz) spectrum of N, N-diethyl-2-(2- methoxyphenyl)-2oxoethaneselenoamide

 77 Se NMR (57.25 MHz, CDCl₃) δ 525.721.

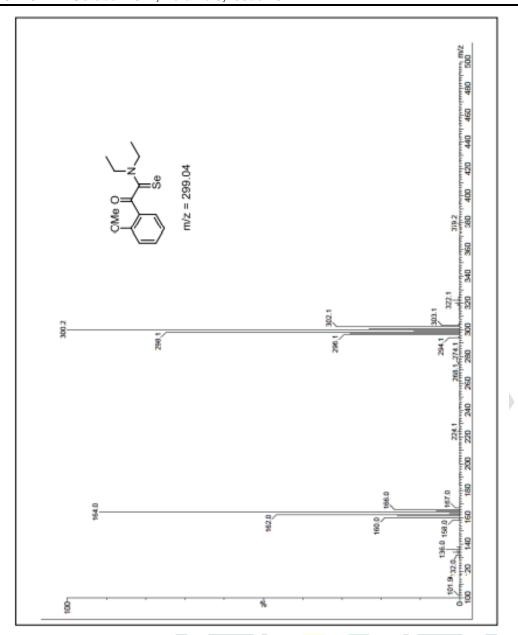


Figure 2.5.5 Mass spectrum of N, N-diethyl-2-(2-methoxyphenyl)-2- oxoethaneselenoamide

 $MS (ES+) : m/z 300.2 [M + H]^+.$

3. Conclusion:

In continuation of work on the synthetic usefulness of selenium dioxide, we shall have described a direct technique for the selenoamidation of aryl methyl ketones. The selenylating substance used in this procedure is readily accessible selenium dioxide. This approach has the advantage of not requiring a catalyst, acid, or base, and proceeding under moderate reaction conditions.

In this study, we have synthesized N'N-Diethyl selenium compound without using catalyst and studied/optimized molar ratio of Selenium dioxide with respect to reaction temperature to achieve higher yield.

After synthesized of Selenium compound, it is well characterised/elucidation using modern analytical techniques (XRD, NMR, Mass and IR).

References

- 1. Ameri, A., Shakibaie, M., Ameri, A., Faramarzi, M. A., Amir-Heidari, B., & Forootanfar, H. (2016). Photocatalytic decolorization of bromothymol blue using biogenic selenium nanoparticles synthesized by terrestrial actinomycete Streptomyces griseobrunneus strain FSHH12. *Desalination and Water Treatment*, 57(45), 21552-21563.
- 2. Attanasi, O. A., De Crescentini, L., Favi, G., Filippone, P., Giorgi, G., Mantellini, F., & Santeusanio, S. (2003). Expeditious synthesis of new 1, 2, 3-thiadiazoles and 1, 2, 3-selenadiazoles from 1, 2-diaza-1, 3-butadienes via Hurd– Mori-type reactions. *The Journal of Organic Chemistry*, 68(5), 1947-1953.
- 3. Chen, J., Ling, G., & Lu, S. (2003). Synthesis of new unsymmetric N, N'-dipyridylurea derivatives by selenium and selenium dioxide-catalyzed reductive carbonylation of substituted nitropyridines. *Tetrahedron*, 59(41), 8251-8256.
- 4. Chen, O., Chen, X., Yang, Y., Lynch, J., Wu, H., Zhuang, J., & Cao, Y. C. (2008). Synthesis of metal–selenide nanocrystals using selenium dioxide as the selenium precursor. *Angewandte Chemie*, 120(45), 8766-8769.
- 5. Fairlamb, I. J., Dickinson, J. M., & Pegg, M. (2001). Selenium dioxide E-methyl oxidation of suitably protected geranyl derivatives—Synthesis of farnesyl mimics. *Tetrahedron Letters*, 42(11), 2205-2208.
- 6. Fernandez-Lodeiro, Javier & Pinatto-Botelho, Marcos & Soares-Paulino, Anto^nio & Gonçalves, Augusto & Sousa, Bruno & Princival, Cleverson & Dos Santos, Alcindo. (2014). Synthesis and biological properties of selenium- and tellurium-containing dyes. Dyes and Pigments. 110. 28-48. 10.1016/j.dyepig.2014.04.044.
- 7. Gebhardt, Christin & Priewisch, Beate & Irran, Elisabeth & Rück-Braun, Karola. (2008). Oxidation of Anilines with Hydrogen Peroxide and Selenium Dioxide as -Catalyst. Synthesis-stuttgart. 2008. 1889-1894. 10.1055/s-2008-1067088.
- 8. Gobouri, Adil. (2016). Organic selenium compounds: Synthesis and reactions of some new 7-alkyl-8-selenotheophyllines. Phosphorus, Sulfur, and Silicon and the Related Elements. 191. 00-00. 10.1080/10426507.2015.1119137.
- 9. Jain, V. K. (2017). An Overview of organoselenium chemistry: From fundamentals to synthesis.
- 10. Jnaneshwara, G. K., Shaikh, N. S., Bapat, N. V., & Deshpande, V. H. (2000). Selenium dioxide: a selective oxidising agent for the functionalisation of quinolines. *Journal of Chemical Research*, 2000(1), 34-35.
- 11. Kachanov, A. V., Slabko, O. Y., Baranova, O. V., Shilova, E. V., & Kaminskii, V. A. (2004). Triselenium dicyanide from malononitrile and selenium dioxide. One-pot synthesis of selenocyanates. *Tetrahedron letters*, 45(23), 4461-4463.
- 12. Kandasamy, Jeyakumar & Baranwal, Siddharth & Gupta, Surabhi. (2021). Selenium Dioxide Promoted α-Keto N-Acylation of Sulfoximines Under Mild Reaction Conditions. Asian Journal of Organic Chemistry. 10. 10.1002/ajoc.202100298.

- 13. Kumar, A., & Prasad, K. S. (2021). Role of nano-selenium in health and environment. *Journal of Biotechnology*, 325, 152-163.
- 14. Kumar, A., Muthyala, M. K., Choudhary, S., Tiwari, R. K., & Parang, K. (2012). Ionic liquid as soluble support for synthesis of 1, 2, 3-thiadiazoles and 1, 2, 3-selenadiazoles. *The Journal of Organic Chemistry*, 77(20), 9391-9396.
- 15. Laloo, B. M., Mecadon, H., Rohman, M. R., Kharbangar, I., Kharkongor, I., Rajbangshi, M., ... & Myrboh, B. (2012). Reaction of selenium dioxide with aromatic ketones in the presence of boron triflouride etherate: a protocol for the synthesis of triarylethanones. *The Journal of Organic Chemistry*, 77(1), 707-712.
- 16. Lipon, T. M., Marpna, I. D., Wanniang, K., Shangpliang, O. R., Laloo, B. M., Nongkhlaw, R., & Myrboh, B. (2021). Selenium Dioxide-Mediated Bromination of α, β-Unsaturated Ketones Using N-Bromosuccinimide in the Presence of p-Toluenesulfonic Acid: A Versatile Route for the Synthesis of α'-Bromo-4-arylbut-3-en-2-one and α', α'-Dibromo-4-arylbut-3-en-2-one. *ACS omega*, 6(41), 27466-27477.
- 17. Marpna, I. D., Wanniang, K., Lipon, T. M., Shangpliang, O. R., & Myrboh, B. (2020). Selenocyanation of Aryl and Styryl Methyl Ketones in the Presence of Selenium Dioxide and Malononitrile: An Approach for the Synthesis of α-Carbonyl Selenocyanates. *The Journal of Organic Chemistry*, 86(2), 1980-1986.
- 18. Marpna, Ibakyntiew & Wanniang, Kmendashisha & Lipon, Tyrchain & Shangpliang, O.Risuklang & Myrboh, Bekington. (2020). Selenocyanation of Aryl and Styryl Methyl Ketones in the Presence of Selenium Dioxide and Malononitrile: An Approach for the Synthesis of α-Carbonyl Selenocyanates. The Journal of Organic Chemistry. 86. 10.1021/acs.joc.0c02630.
- 19. Mehdi, Y., Hornick, J. L., Istasse, L., & Dufrasne, I. (2013). Selenium in the environment, metabolism and involvement in body functions. *Molecules*, *18*(3), 3292-3311.
- 20. Młochowski, J., & Wójtowicz-Młochowska, H. (2015). Developments in synthetic application of selenium (IV) oxide and organoselenium compounds as oxygen donors and oxygen-transfer agents. *Molecules*, 20(6), 10205-10243.
- 21. Młochowski, J., Brząszcz, M., Giurg, M., Palus, J., & Wójtowicz, H. (2003). Selenium-promoted oxidation of organic compounds: Reactions and mechanisms. *European Journal of Organic Chemistry*, 2003(22), 4329-4339.
- 22. Młochowski, Jacek & Lisiak, Rafal & Wojtowicz-Mlochowska, Halina. (2013). Patai's Chemistry of Functional Groups. ChemInform. 44. 10.1002/chin.201309211.
- 23. Nagaraj, M., Perumal, D., Boominathan, M., Muthusubramanian, S., & Bhuvanesh, N. (2014). Selenium dioxide reaction of substituted diphenacyl sulfides: generation of α-ketoacids. *Journal of Sulfur Chemistry*, 35(1), 24-30.
- 24. Padala, A. K., Kumar, R. R., Athimoolam, S., & Ahmed, Q. N. (2016). Divergent reactivity of amino acid alkyl ester hydrochlorides with 2-oxoaldehydes: role of selenium dioxide to promote regioselective synthesis of imidazoles. *Organic letters*, 18(1), 96-99.

- 25. Patel, R. M., Puranik, V. G., & Argade, N. P. (2011). Regio-and stereoselective selenium dioxide allylic oxidation of (E)-dialkyl alkylidenesuccinates to (Z)-allylic alcohols: Synthesis of natural and unnatural butenolides. Organic & Biomolecular Chemistry, 9(18), 6312-6322.
- 26. Santi, Claudio & Scimmi, Cecilia. (2021). Selenium and Tellurium Complexes in Organic Synthesis. 10.1016/B978-0-12-820206-7.00082-2.
- 27. Santoro, Stefano & Azeredo, Juliano & Nascimento, Vanessa & Sancineto, Luca & Braga, Antonio & Santi, Claudio. (2014). ChemInform Abstract: "The Green Side of the Moon: Ecofriendly Aspects of Organoselenium Chemistry". RSC Adv.. 4. 10.1039/C4RA04493B.

