# Novel Concept of Air Pollution Determination using Machine Learning and Sub-Index Calculation

Madhu Kumari<sup>1</sup>, Roshan Jain<sup>2</sup>

<sup>1</sup>M.Tech Research Scholar, <sup>2</sup>Assistant Professor,

<sup>1,2</sup>Department of Electronics and Communication,
Rajasthan College of Engineering for Women, Jaipur, Rajasthan.

Abstract: In the previous two years, the database – presently covering in excess of 4300 urban areas and settlements in 108 nations – has about multiplied, with an ever increasing number of areas estimating air pollution levels and perceiving the related wellbeing impacts. In the proposed work, we have conceived the idea of the Air Quality Index count and expectation for the specific date utilizing the idea of the machine learning of the information and Naive Bayes algorithm for the dynamic the forecast procedure.

IndexTerms - Air Pollution, Air Quality Index.

## I. Introduction

An air quality file (AQI) is utilized by government agencies[1] to give to the open how contaminated the air before long is or how dirtied it is figure to become.[2][3] Public success dangers increment as the AQI rises. Various nations have their own air quality reports, diverging from various national air quality measures. A touch of these are the Air Quality Health Index (Canada), the Air Pollution Index (Malaysia), and the Pollutant Standards Index (Singapore).

Calculation of the AQI requires an air contamination fixation on a predestined averaging period, obtained from an air screen or model. Taken together, fixation and time address the piece of the air poison. Thriving effects standing out from a gave up parcel are worked by epidemiological research.[5] Air contaminations differ in power, and the limit used to change over from air poison focus to AQI shifts by poison. Its air quality file respects are ordinarily amassed into ranges. Each range is dispersed a descriptor, a disguising code, and a normalized general flourishing alerted.

The AQI can increase taking into account an expansion of air transmissions (for instance, during significant traffic or when there is an upwind backwoods region fire) or from a nonattendance of weakening of air harms. Stale air, a significant part of the time acknowledged by an anticyclone, temperature reversal, or low wind speeds lets air contamination stay in a region, to high groupings of debasements, compound responses between air contaminants and decrease conditions.[4]

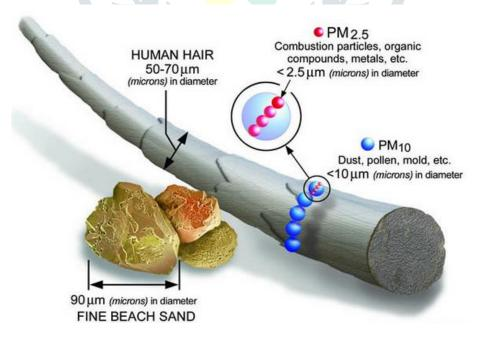


Fig 1 PM 2.5

On a day when the AQI is foreseen to be raised in light of fine particle pollution, an office or general prosperity affiliation may:

- advise sensitive social occasions, for instance, the more seasoned, youths, and those with respiratory or cardiovascular issues, to keep up a key good ways from outside exertion.[4]
- declare an "action day" to ask purposeful measures to reduce air radiations, for instance, using open transportation.[4]

• recommend the usage of cloak to shield fine particles from entering the lungs[4]

Table 1 PM.2.5 Levels

PM2.5	Condition	Rating
0-30	Good	1
31-60	Satisfactory	2
61-90	Moderately Polluted	3
91-120	Poor	4
121-250	Very Poor	5
250	Severe	6

During a time of frail air quality, for example, an air contamination scene, when the AQI shows that phenomenal presentation may make significant wickedness the general flourishing, affiliations may accumulate crisis structures that permit them to engineer critical producers, (for example, coal consuming associations) to diminish discharges until the unsafe conditions abate.[5] Most air contaminants don't have a related AQI. Different nations screen ground-level ozone, particulates, sulfur dioxide, carbon monoxide and nitrogen dioxide, and figure air quality records for these pollutants.[5]

The significance of the AQI in a specific country mirrors the conversation wrapping the progress of national air quality measures in that nation.[5] A site permitting government working environments any place on the planet to present their ceaseless air checking information for show utilizing a typical essentialness of the air quality file has beginning late become available.[5].[3]

## II. LITERATURE REVIEW

Xin Li, Neng Zhu and Ren-dong Guo [6] Indoor air contamination is causing developing expansive idea in school now. The focal wellspring of indoor air harms in school was penniless down. Understudies' understanding of indoor air contamination and its success dangers were assessed, so as to improve understudies' attention to adjust and give the motivation to progress of mindful measures. Let 1498 understudies view self as controlled poll in school in Shenyang. The outcomes show that: 92.5% of understudies know the indoor air contamination and comprehend the standard indoor debasements in a certain, yet no palatable regard for indoor air contamination. It is just 44.8% of the understudies who recognize must make sense of how to control indoor air contamination now. It is 68.2% of understudies who consider the best system to manage indoor air contamination is ventilation. At long last, a couple of suggestions are proposed on desire and control of indoor air contamination in school.

- S. Karuchit and P. Sukkasem[7] This paper presents a coherent assessment of air contamination decay assessment for a medium-sized starch creation line in Nakhon Ratchasima, Thailand. Critical information looked into and accumulated intertwined the plant central data, creation structures, air poison transmission stock, and air contamination estimations. The U.S.EPA's AERMOD air quality model was utilized to survey current toxic substance levels at close to receptors and conceivable contamination decrease happening because of recommended clean progression choices. The assessment yielded 3 social events of 12 choices. They were: (1) improvement at the custard store zone, (2) improvement at the starch drying procedure, and (3) improvement of the hot-air generators. The estimation by AERMOD demonstrated the 12 decisions can reduce incorporating development and SO2 focus levels at the receptors up to 44% and 30%, autonomously. Assessment results indicated that piece of a sack channel structure and warmth recuperation economizers for the entirety of the 3 hot-air generators were the gathering plant's most suitable different choices concerning explicit, practical, and trademark evaluation for lessening the air contamination ramifications for its district.
- Y. Han, J. C. K. Lam and V. O. K. Li [8] Rapid cash related new turn of events and urbanization have acknowledged genuine separating in air-quality in different world urban systems, including Beijing, China. This primer appraisal is the essential endeavor to audit the common sense of air contamination control rules finished in Beijing during 2013 2017 through an information driven legitimate intercession assessment. Our proposed AI model uses go-between information including Aerosol Optical Depth (AOD) and meteorology; it can clarify 80% of the PM2.5 instability. Our starter results show that air contamination control administrative measures presented in China and Beijing have reduced PM2.5 contamination in Beijing by 23% for the most part.
- J. Zhou, J. Zhao and P. Li [9] with respect to the shortcoming issue of poisons diffusing in nature of Wuan city, we screen and set forth another beginning about air ground contamination belt, and get two-dimensional compelled capability condition of air contamination. Meanwhile scattering coefficient and wind speed are considered as reduce limits. One diminish numerical quality model of air contamination is worked by reduce hypothesis and applies to the air contamination diffusing arrangement of Wuan city, and reenacts SO2 and PM10 during warming occasions and unheating times. The outcome shows the reduce numerical model is legitimate for application. Span, as showed by the expansion result, set forth the control degrees of air contamination in Wuan city.
- G. Andria, M. P. Sassi, A. Campo, A. L. Ribeiro and A. M. L. Lanzolla [10] The basic clarification behind this paper is to introduce the normal seeing of air contamination by ground level ozone with the photometric UV strategy. The shortcoming and the stores of the urgent factors impacting the testing season of the estimations are investigated.

Tune Cheng, Yang Jian-jun, Ma Jin and Lin Xiao [11] The interpretive strategy and markers of the local regular budgetary framework were examined. With the unit cost assessment model, the control cost of regular contamination was accounted in Xi'an from 2000 to 2007. The bookkeeping content joined the control cost of air contamination, of water contamination and of strong waste contamination. The immovable expense of contamination control is the all out of the credible control cost and the virtual control cost of contaminants. Considering the bookkeeping results, the gross total and the structure of natural contamination control cost were poverty stricken down. During the effect evaluation of the economy on the earth, two basic normal financial markers were utilized to isolate.

# III. PROPOSED WORK




Fig 2 Proposed Concept

# IV. IMPLEMENTATION AND RESULT ANALYSIS

Implementation of the proposed work is done using the MATLAB 2011 and the support database is taken as MS ACCESS 2007.

The main screen of the simulation which is created in MATLAB is show in Fig 3.

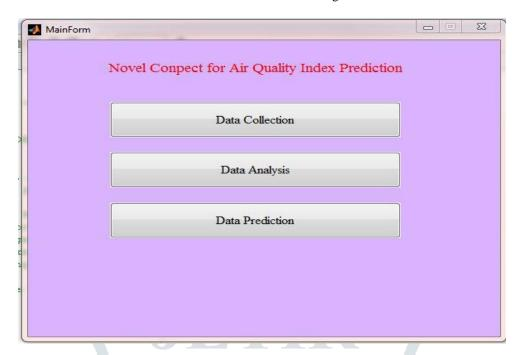


Fig 3 Main Screen

The Fig 4. Shows the screen for collecting the data as well as calculation of the sub-index for the particular city for the particular date and with that the API will get stored in the database.



Fig 4 Data Collection

On the basis of the data which collected using the software implementation, the predication of the API for the particular date is made and using the concept of the machine learning with the analysis of the data which is collected for the particular city.



Fig 5 Predition of API

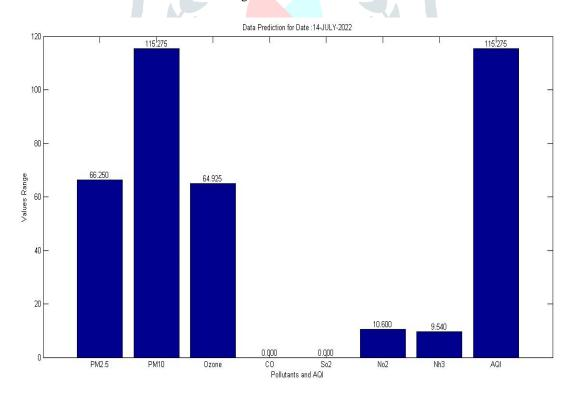


Fig 6 Gases Prediction

# V. CONCLUSION

Air pollution impacts all regions of the world. Regardless, masses in low-pay urban zones are the most influenced. As showed by the latest air quality database, 97% of urban networks in low-and focus compensation countries with more than 100,000 inhabitants don't meet WHO air quality principles, we have planned the possibility of the Air Quality Index estimation and figure for the particular date using the possibility of the AI of the data and Naive Bayes calculation for the dynamic the desire system.

# REFERENCES

- Z. Li and L. Yan, "Study on forming and comparing of regional air pollution control audit model," 2011 International Conference on [1] Remote Sensing, Environment and Transportation Engineering, Nanjing, 2011, pp. 1663-1666.
- S. Muthukumar, W. Sherine Mary, S. Jayanthi, R. Kiruthiga and M. Mahalakshmi, "IoT Based Air Pollution Monitoring and Control System," 2018 International Conference on Inventive Research in Computing Applications (ICIRCA), Coimbatore, 2018, pp. 1286-
  - Z. Ning and Z. Kuzhu, "Research on Prevention and Control Technologies of Harbor Pollution," 2009 International Conference on Energy and Environment Technology, Guilin, Guangxi, 2009.
- P. Gupta, R. Kumar, S. P. Singh and A. Jangid, "A study on monitoring of air quality and modeling of pollution control," 2016 IEEE Region 10 Humanitarian Technology Conference (R10-HTC), Agra, 2016, pp. 1-4.
- [4] C. Li and H. Wang, "A Rating Charge Model of Transfer Tax for China's Interprovincial Air Pollution Control," 2016 9th International Symposium on Computational Intelligence and Design (ISCID), Hangzhou, 2016, pp. 268-271.
- Xin Li, Neng Zhu and Ren-dong Guo, "Indoor air pollution control and cognition situation investigation in university," 2011 [5] International Conference on Electric Technology and Civil Engineering (ICETCE), Lushan, 2011, pp. 1307-1309.
- S. Karuchit and P. Sukkasem, "Application of AERMOD Model with Clean Technology Principles for Industrial Air Pollution [6] Reduction," 2018 Third International Conference on Engineering Science and Innovative Technology (ESIT), North Bangkok, Thailand, 2018, pp. 1-4.
- Y. Han, J. C. K. Lam and V. O. K. Li, "A Bayesian LSTM Model to Evaluate the Effects of Air Pollution Control Regulations in [7] China," 2018 IEEE International Conference on Big Data (Big Data), Seattle, WA, USA, 2018, pp. 4465-4468.
- [8] J. Zhou, J. Zhao and P. Li, "Study on Gray Numerical Model of Air Pollution in Wuan City," 2010 International Conference on Challenges in Environmental Science and Computer Engineering, Wuhan, 2010, pp. 321-323.
- [9] G. Andria, M. P. Sassi, A. Campo, A. L. Ribeiro and A. M. L. Lanzolla, "Air Pollution Control Measurement of Ground Level Ozone with the Photometric Method Uncertainty Analysis of the Sampling Phase," 2007 IEEE Instrumentation & Measurement Technology Conference IMTC 2007, Warsaw, 2007, pp. 1-5.
- Song Cheng, Yang Jian-jun, Ma Jin and Lin Xiao, "Accounting and analysis of the cost of environmental pollution in urban," 2011 International Symposium on Water Resource and Environmental Protection, Xi'an, 2011, pp. 2451-2454.

