

A Review on Emerging Virtualized Environment DOCKER

¹Dr.Kande Srinivas, ²P.Nagaraju

¹ Professor, ²Assistant Professor

Department of Computer Science

Balaji Institute of Technology & Science Warangal, INDIA

Abstract – Now a days in software developing environment, virtualization is the technology is playing a vital role in virtualization of hardware infrastructure through a layer know as hypervisor which is actually deals the within the same machine, virtualization is done by isolating host operating system and other guest operating systems. To solve this problem container based technology is introduced known as Docker, which helps the developers and sys-admins to build and run distributed applications. Docker is an open platform. Docker virtualizes host operating system through Docker engine allows container to be created by the images stored in Docker hub. Docker container provides an environment for executing the application. Applications running in Docker container are isolated from the application running in other container. Docker technology that virtualizes host operating system, provided by Docker engine, a portable, light weight runtime allows containers running in a isolated manner on same machine. The application running in container has been allowed to push back to Docker hub as Docker Image. Docker hub which is a cloud based service that enables sharing of application and automating workflows. Eventually, Docker removes all dependency issues, enables applications to be quickly assembled from Docker components and eliminates the friction between development, quality assurance and production environment.

Index terms: Container, Cloud, Docker, Docker Daemon, Docker Images, Virtual Machine

I. INTRODUCTION

Docker is a cloud based open platform for building, shipping and running distributed applications. It is used run software packages called containers. Containers are isolated from each other and bundle their own applications, tools, libraries and configuration files they can communicate each other by well-defined channels all these are run through a single operating systems and or thus more low weight than virtual machines. It gives programmers, development teams and operation engineers the common tool box they need to use of the distributed and networked nature of real world applications. Docker containers wrap up a piece of software in a complete file-system which contains everything; it needs to run code, run- time, system tools and system libraries – anything you can install on the server. This guarantee that it will always run the same, regardless of the environment it is running in [1].

Docker Containers are:

- i) **Low weight:** Dockers Containers running on a single machine all share the same operating system i.e. kernel. So, Dockers start instantly and make more efficient use of RAM. Images or files are constructed from layered file-systems. So, they can share common files, making disk usage and image downloads are more efficient.
- ii) **Open:** Docker containers are based on open standards allowing containers to run on all major Linux and Microsoft operating systems with support of every infrastructure.
- iii) **Secure:** Containers isolate and unique applications from each other and the underlying infrastructure, and also it provide an added layer of protection for the application.

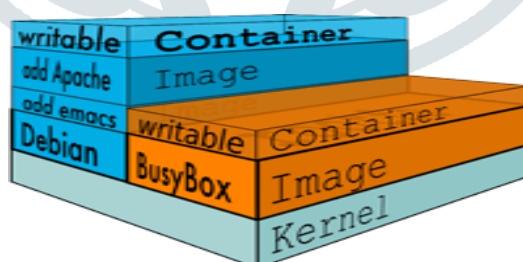
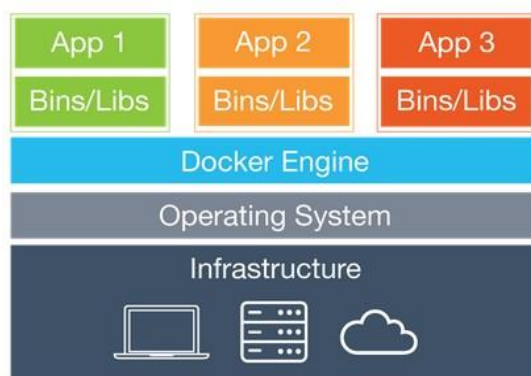


Figure. 1: Docker Container

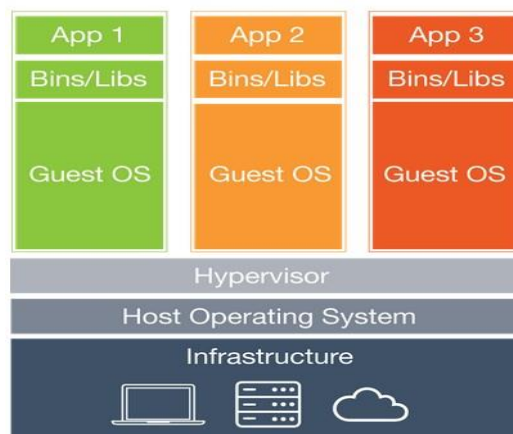
II. LITERATURE SURVEY

Each and every virtual machine [6] includes the application, the necessary binaries, libraries and entire guest Operating systems - all of which may be 10GBs in size. Containers contain an application and all of its dependencies, but share the kernel (Operating System) with other containers. They run as an isolated or unique process in user space on the client Operating System. They are not tied to any specific infrastructure. Docker containers [1] run on any computer, on any infrastructure and in any cloud [5].



Containers

Figure. 2: Container



Virtual Machines

Figure.3: Virtual Machine

If your app is in Docker containers, you won't worry about setting up and maintaining different environments or different tooling for each language. Focus on creating new features, fixing issues and shipping software [3].

- **Accelerate Developer On boarding:** Being tried to setup developer environments instead of wasting time, spin up new instances and make copies of production code to run locally. With Docker, you can easily take copies of your live environment and run on any new endpoint running Docker.

- **Empower Developer Creativity:** The Unique capabilities of Dockers containers free developers from the worries of using "approved" language stacks and tooling. Developers can use the best language and tools for their application service without worrying about causing conflict issues.

- **Eliminate Environment Inconsistencies:** By packaging up the application with its configure and dependencies together and also shipping as a container. The application will always work as designed locally; on another machine, in test or production. No more worries about having to install the same configure into a different environment

II. DOCKER ARCHITECTURE

Docker uses client-server architecture. The Docker Client that talks to the Docker Daemon. It does the heavy lifting of building, running and distributing to your Dockers containers. Both the Docker Daemon and Docker Client can run on the same system. The Docker client and daemon communicate via sockets or through a RESTful API.

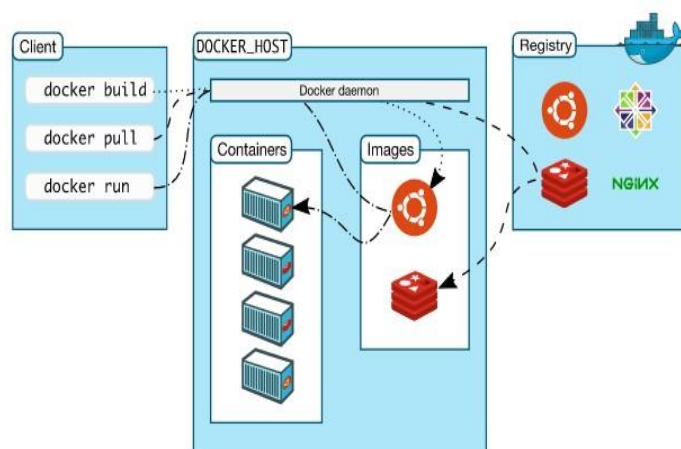


Fig.4.Docker Architecture

Docker Daemon: The Docker daemon runs on a host system. The user does not interact with the Daemon directly, but instead of it user communicate with the Docker client.

Docker Client: It contains three components Pull, Build and Run. The Docker client is the primary user interface to Docker. It accepts commands from the user and communicates with user and Docker Daemon.

Inside Dockers: Inside Dockers divided into three components:

- Docker Images
- Docker Registries
- Docker Containers

By using these three components we clearly understand the inside Dockers structure. These are also called as Dockers Workflow components.

III. DOCKER WORKFLOW COMPONENTS

Docker Image: A Docker image is a read-only template, which can't modify. For example, an image contains an Ubuntu operating system with web server i.e. Apache or Wamp server and your web application installed. To create Docker containers we use Docker Images. Docker provides a simple way to build new images or update existing images, or you can download Docker images that other people have already created. Docker images are the **build** component of Docker [2].

Docker Containers: we knew already that each container is created from a Docker image. Docker containers are similar to a directory in the file system. A Docker container contains everything that is need for an application to be run. Docker containers can run, start, stop, move and delete operations. Each container is an isolated and secure application platform. Docker containers are the **run** component of Docker [2].

Docker Registries: Docker registries hold images, which are either public or private stores from which you upload or download images. The public Docker registry is provided with the Docker Hub. It serves a huge collection of existing images in it for your use. These images you create yourself or you can use images that others have previously created in the container. Docker registries are the distribution component of Docker [2].

IV. WORKING OF DOCKER

Docker works in three steps.

- Build Docker images that require for your applications.
- Create Docker containers by using Docker images to run for your applications.
- Share or distribute those Docker images via Docker Hub [4] or your own registry.

V. APPLICATIONS

In so many areas [7] we should incorporate this technology among them a few application areas presently most use are:

- Virtual environment for Application Deployment based on the Dockers.
- Docker supports Multi-task PaaS clouding infrastructure
- Docker supports hosting Big data Applications

VI. DOCKER COMMANDS

- \$ docker info - (Checking docker installation)
- \$ docker pull ubuntu - (Down loading exist image)
- \$ docker ps -a # Lists **all** containers - (listing all containers)
- \$ JOB=\$(docker run -d ubuntu /bin/sh -c "while true; do echo Hello world; sleep 1; done")
- \$ docker stop \$JOB (to stop the docker job)
- \$ docker start \$JOB (start the docker job)
- \$ docker restart \$JOB (restart docker job)
- \$ docker kill \$JOB (to kill the docker job)
- \$ docker stop \$JOB
- \$ docker rm \$JOB
- \$ docker cp

VII. CONCLUSION

Docker, an open platform for building, shipping and running distributed application; revolutionize the development and operations team by providing the common tool box that handles all the environment dependencies.

REFERENCES

- [1] Cito J., Ferme V., Gall H.C. (2016) Using Docker Containers to Improve Reproducibility in Software and Web Engineering Research. In: Bozzon A., Cudre-Maroux P., Pautasso C. (eds) Web Engineering. ICWE 2016. Lecture Notes in Computer Science, vol 9671. Springer, Cham
- [2] <http://docs.docker.com/introduction/understanding-dockers/>
- [3] Anderson, C.: Docker software engineering. The IEEE Computer Society, 2015
- [4] <https://www.computer.org/csdl/mags/so/2015/03/mso2015030102.pdf>
- [5] G.M., Park, S., Kim, J. et al. Cluster Comput (2016) 19: 1585. doi:10.1007/s10586-016-0599-0: An efficient multi-task PaaS cloud infrastructure based on docker and AWS ECS for application deployment by Tihfon
- [6] A New Virtualized Environment for Application Deployment Based on Docker and AWS by Tihfon G.M., Kim J., Kim K.J. (2016) A New Virtualized Environment for Application Deployment Based on Docker and AWS. In: Kim K., Joukov N. (eds) Information Science and Applications (ICISA) 2016. Lecture Notes in Electrical Engineering, vol 376. Springer, Singapore.
- [7] Ahamed, B. B., & Ramkumar, T. (2015). Deduce User Search Progression with Feedback Session. Advances in Systems Science and Applications, 15(4), 366-383.

