# **Palm-Print Recognition**

Sheetla Prasad Department of Electronics and Communication Engineering, Galgotias University, Yamuna Expressway Greater Noida, Uttar Pradesh Email ID: sheetla.prasad@Galgotiasuniversity.edu.in

ABSTRACT: Palm print recognition has risen as a profoundly acknowledged biometric framework because of its simple acquisition and unwavering quality. Palm is the internal surface of hand among wrist and fingers. The inward surface of palm contains three flexion wrinkles, optional wrinkles, and edges for each finger. The flexion is additionally called as chief lines and auxiliary wrinkles are called wrinkles. Palm feature likewise incorporates particular focuses, edges, wrinkles, and delta, datum and particulars focuses. Palm features are remarkable for each person and have rich data that can be utilized for feature extraction. The palm lines and wrinkles are shaped during third and fifth month of the development of baby. An area of interest (ROI) is separated from the palm region for handling. Palm recognition process incorporates features) and choice making (to acknowledge or dismiss the inquiry dependent on coordinate score). In this part a review of palm print recognition framework, handling stages and approaches is displayed.

KEYWORDS: Palm print recognition, biometrics, image processing, computer vision, traits.

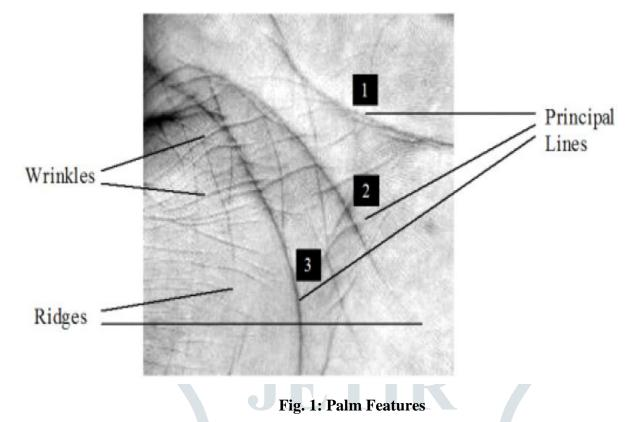
#### INTRODUCTION

The wrinkles, edges, chief lines to be specific heart lines, features; life lines are appeared in the fig. 1. A biometric framework which utilizes a palm print of an individual for confirmation/check is appeared in fig. 2. The preparing level incorporates image securing level, include extraction level, and coordinate score level and choice level. The fundamental degree of preparing is same for all the biometric framework. The intricacy lies in the execution of handling utilizing various methodologies and techniques.

#### SENSOR LEVEL

It is the initial phase in any biometric [1] framework where the image of palm is caught for individual recognizable proof. Various kinds of sensors [2] like palm scanners [3], computerized cameras, high and low goals cameras are utilized for image acquisition. Contingent upon the applications sensors are picked. For a non-military personnel, business applications low goals images and for scientific, criminal identification high goals images are utilized for preparing. Fig 3 shows different palm images [4] gathered by various sensors.

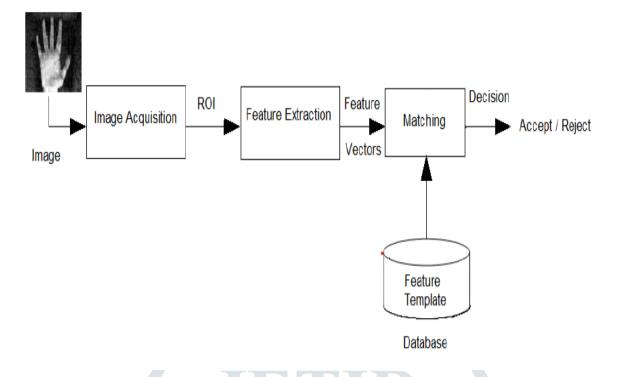
Palm images procured are pre-prepared to extricate its features. The chief lines are noteworthy and particulars and surfaces are utilized as novel data in scientific .The pre-preparing steps include changing over the image to paired, removing the area of interest and dividing, key point discovery and building up the organizing framework. The pre-preparing can be condensed as:



- Low pass Gaussian channel [5] is applied to smoothen the palm image.
- Binarize the palm image with a legitimate edge.
- Apply morphological tasks [5]
- Trace the limit of palm image to distinguish and fix the key focuses
- Find the direction of palm image and locate the facilitate framework to edit the area of interest

Separating the area of interest is done utilizing numerous techniques [6] [7] [8]. Focal point of palm is utilized as area of enthusiasm for numerous techniques as it covers a large portion of the palm includes and has remarkable surface for every individual.

To remove the focal point of palm image first it must be adjusted and situated to trim the middle part. Numerous techniques are utilized for direction, as curved strategy where a circle that is fit the limit of palm is acquired and direction of palm is acquired by significant pivot of circle.



# Fig. 2: Palm print recognition systems

In key point extraction the valley focuses from center finger, ring finger, little finger and the line joining these are taken as direction and an inside bit of palm image is found and a round or a squared bit of characterized size is trimmed.

Different strategies incorporate bisector based, digression based and so on. Fig. 4 shows ROI extraction for a palm recognition framework.

### FEATURES EXTRACTION

When the locale of interest is recognized the features are separated from it. The methodologies utilized are of two sorts. One for check and the other for ID. Line based, sub-space based and factual based are utilized for confirmation of palm features from the put away layouts. A few methodologies are likewise joined and are utilized to remove palm features. Classifiers are utilized to make a last choice. Feature extraction of ROI of an image is to find the focuses those lie along limits i.e., set of pixels that either discrete objects from each other or change in the surface geometry of an object. The two sorts of limits can be step edges or wrinkle edges. Step edges recognize the intermittence top to bottom and can be distinguished by an angle greatness. Palm features may likewise incorporate surface data which can be extricated utilizing factual measures and wavelets. Palm shape feature incorporates worldwide features and nearby features like limit sections are separated utilizing Hough's change which changes Cartesian to parametric.





# Fig. 3: Sensors for Pal print recognition

#### **MATCHING**

Features separated are put away in the database as formats. Every format is one of a kind and has remarkable features of the image under thought. At the point when the inquiry image is handled for confirmation/validation, the features are contrasted and the put away layout utilizing coordinating strategies. Match scores [9] are evaluated utilizing a limit and ultimate conclusion is taken to acknowledge/dismiss the question image. Classifiers are planned dependent on three unique methodologies in particular idea of comparability, probabilistic, or a geometric methodology. Examples that are comparable are doled out with a class. In light of the comparability of feature vector and the layout, each sub framework figures its own coordinating score esteem. These individual scores are at long last joined to get a complete score which is then passed to the choice module.




Fig. 4: (a) binary conversion (b) ROI extraction (c) region of interest ROI

#### CONCLUSION

In this part palm print as a biometric identifier is exhibited. Palm recognition framework preparing is analysed. Feature extraction of palm image is considered. The palm print has rich wellspring of data in its features. The chief lines, edges, surface, particulars focuses, delta point, datum focuses are special for an individual. Palm print recognition saves client's security when contrasted with other biometric characters like face [10], iris [11] and so forth. Palm print recognition has a widespread recognition as it is an easy to understand biometric character to be caught.

Exertion is made to clarify the palm print recognition framework with its preparing stages, palm includes, the area of enthusiasm for the palm image, feature extraction and approaches, levels of handling in a palm print recognition framework. The standard database accessible for investigate is likewise displayed. Palm print image features are removed utilizing different methodologies like surface based, geometrical based, and change based and so on. In this part the preparing phases of palm print recognition framework, the area of enthusiasm of palm print for feature extraction, include extraction draws near, databases accessible for usage of palm print recognition framework are talked about. Palm print include extraction strategies utilizing edge discovery systems are recognized for improvement of feature extraction.

#### REFERENCES

- [1] A. K. Jain, A. Ross, and S. Prabhakar, "An Introduction to Biometric Recognition," *IEEE Trans. Circuits Syst. Video Technol.*, 2004.
- [2] M. M. Canteli, "Sensors," in Handbook of Automotive Power Electronics and Motor Drives, 2017.
- [3] W. Boehler and A. Marbs, "Investigating Laser Scanner Accuracy," Int. Arch. Photogramm. Remote Sens. Spat. Inf. Sci., 2003.
- [4] L. Mirmohamadsadeghi and A. Drygajlo, "Palm vein recognition with Local Binary Patterns and Local Derivative Patterns," in 2011 International Joint Conference on Biometrics, IJCB 2011, 2011.
- [5] S. Höt, "Gaussian Channel," in Information and Communication Theory, 2019.
- [6] S. Daliman, S. A. Rahman, S. A. Bakar, and I. Busu, "Segmentation of oil palm area based on GLCMSVM and NDVI," in IEEE TENSYMP 2014 - 2014 IEEE Region 10 Symposium, 2014.
- [7] E. Stergiopoulou and N. Papamarkos, "Hand gesture recognition using a neural network shape fitting technique," *Eng. Appl. Artif. Intell.*, 2009.
- [8] R. Wang, D. Ramos, R. Veldhuis, J. Fierrez, L. Spreeuwers, and H. Xu, "Regional fusion for high-resolution palmprint recognition using spectral minutiae representation," *IET Biometrics*, 2014.
- [9] T. L. Bailey and M. Gribskov, "Methods and statistics for combining motif match scores," J. Comput. Biol., 1998.
- [10] F. Schroff, D. Kalenichenko, and J. Philbin, "FaceNet: A unified embedding for face recognition and clustering," in *Proceedings of the IEEE Computer Society Conference on Computer Vision and Pattern Recognition*, 2015.
- [11] Y. Du, R. W. Ives, and D. M. Etter, "Iris recognition," in Circuits, Signals, and Speech and Image Processing, 2006.