JETIR.ORG

ISSN: 2349-5162 | ESTD Year : 2014 | Monthly Issue JOURNAL OF EMERGING TECHNOLOGIES AND INNOVATIVE RESEARCH (JETIR) An International Scholarly Open Access, Peer-reviewed, Refereed Journal

GRAPHICAL PASSWORD AUTHENTICATION

Sasikala P^{#1}, Santhosh S^{#2}, Santhosh S^{#3}, Siva Dharshini N^{#4}, Thrisha K^{#5}

^{#1} Assistant Professor, Department of Computer Science and Engineering, Sri Shakthi Institute of Engineering and Technology, Coimbatore, Tamil Nadu, India.

#2,#3,#4,#5 UG Student, Department of Computer Science and Engineering, Sri Shakthi Institute of Engineering and Technology,

Coimbatore, Tamil Nadu, India.

Abstract: The abstract of the graphical password authentication mainly discusses about the safety and precaution method to protect and safeguard the existing website or on going developing website or a completed website of a user from threats. This projects provides user a friendly and robust. Unlike the traditional old alphanumeric passwords and patterns, this projects provides an images as password. By using an images as password, the safety and authentication of the particular Website is higher than the usual. The innovations aim to increase the use of graphical password systems against boosting cyber threats while adapting to the dynamic nature of users behavior. The graphical password authentication project has emerged as an alternative to traditional password methods, aiming to enhance security while providing an user friendly experience. Password, the safety and authentication of the particular Website is higher than the usual. A graphical password is an authentication system that operates by having the user select images in a specific order, presented in a graphical user interface (GUI). This approach is commonly referred to as graphical user authentication (GUA). The prevalent method of computer authentication involves using alphanumeric usernames and passwords, which has been found to have significant drawbacks. For instance, users often choose passwords that are easily guessed. Conversely, if a password is difficult to guess, it is often challenging to remember. To address the issue of low security, researchers have developed authentication methods that utilize images as passwords. In this research paper, we conduct a comprehensive survey of existing graphical password techniques and propose our own theory. Graphical password schemes have been suggested as a potential alternative to text-based schemes due to the fact that humans can recall pictures more effectively than text. Pictures are generally easier to remember or recognize compared to text. Graphical passwords provide a promising alternative to traditional alphanumeric passwords. They are attractive since people usually remember pictures better than words. In this extended abstract, we propose a simple graphical password authentication system. we propose a simple graphical password authentication system. We describe its operation with some examples, and highlight important aspects of the system. We have introduced the concept of Graphical Password Authentication to address the limitations of text-based passwords, based on numerous studies indicating that the human brain has a remarkable ability to remember visual information.

Keywords: safeguard, threat ,graphical user interface, password. I. INTRODUCTION

Graphical password authentication revolutionizes digital security by using visual elements instead of traditional alphanumeric passwords. Unlike text-based passwords, graphical passwords utilize images, patterns, or symbols to verify users, providing a more intuitive and user-friendly access control method.

This approach takes advantage of the human brain's superior ability to remember and recognize images compared to alphanumeric characters. Users are prompted to select or manipulate graphical elements like images, points, or shapes to create a unique and personalized password. This not only enhances security by adding complexity but also simplifies the user experience, reducing the chances of forgotten passwords and frequent resets.

Graphical password authentication addresses the limitations and vulnerabilities of traditional password systems, such as susceptibility to dictionary attacks and the difficulty of creating and remembering strong passwords. Additionally, it offers increased resistance to shoulder surfing, where unauthorized individuals try to observe or capture passwords as they are entered.

As technology advances, graphical password authentication emerges as a promising alternative to conventional methods, striking a balance between security and usability in the ever-expanding digital world. This introduction only scratches the surface of the potential benefits and challenges associated with graphical password authentication, paving the way for a visually engaging and secure future in user authentication.

1.1 DATA ANALYSIS

Analyzing data from a graphical password authenticator involves examining different aspects of user interactions, system performance, and security. Here are some important factors to consider when analyzing data for graphical password authentication:

1.User Behavior:

Selection Patterns: Study how users choose and interact with graphical elements. Look for common patterns, such as specific shapes, areas, or sequences that users tend to prefer.

Error Rates: Analyze the frequency of authentication errors and understand the reasons behind them. Determine if users consistently make mistakes during the creation or input of graphical passwords.

2.Security Metrics:

Entropy: Evaluate the entropy of graphical passwords to assess their strength. Higher entropy indicates a more secure system, as it implies a larger number of possible combinations.

Commonalities: Identify any recurring elements or patterns across multiple users, as these could indicate potential vulnerabilities or predictability in the system.

3.Usability Metrics:

Success Rates: Assess how successful users are in authenticating with graphical passwords. A high success rate indicates good usability, while a low rate may suggest challenges or confusion.

Time to Authenticate: Measure the time it takes for users to create and input graphical passwords. Striking a balance between security and usability involves ensuring an efficient process without compromising security.

4.System Performance:

Latency: Evaluate the response time of the graphical password authentication system. Longer response times may impact user experience and overall system efficiency.

Scalability: Examine how well the system performs as the number of users and authentication requests increases. Scalability is crucial for the practical implementation of graphical password authentication in larger environments.

5.User Feedback:

Surveys and Interviews: Collect user feedback through surveys and interviews to gain a better understanding of their experiences and perspectives. This feedback can provide valuable insights for improving the graphical password authentication system.

Take a look at the frequency at which users start password resets. Frequent resets could suggest problems with usability or a lack of user education. Study how users interact with graphical passwords on various devices, such as desktops, laptops, tablets, and smartphones. Examine any differences in behavior across these devices. Also, investigate if there are any geographical patterns in user behavior or security incidents. This analysis might uncover challenges or preferences specific to certain regions. Assess the effectiveness of user education programs in promoting the correct creation and usage of graphical passwords. Identify areas where additional training or guidance could be helpful.

A. COMPONENTS OF DATA ANALYSIS

Data analysis involves several important components that are essential for deriving meaningful insights and informing decisionmaking. Here are the key components of data analysis:

1. Data Collection:

- Gathering relevant data from various sources, such as databases, surveys, logs, or external datasets. It is important to ensure that the collected data is accurate, complete, and representative.

2. Data Cleaning:

- Identifying and addressing missing, inaccurate, or inconsistent data. Cleaning the dataset is crucial to enhance its quality and reliability, which is vital for accurate analysis.

3. Data Exploration:

Examining the dataset to understand its structure, variables, and potential patterns. Descriptive statistics, visualizations, and summary metrics are helpful in exploring the data.

4.Data Preprocessing:

Transforming and preparing the data for analysis. This involves techniques like normalization, scaling, handling outliers, and other methods to improve the data's suitability for modeling.

5.Data Analysis Techniques:

Applying statistical methods, machine learning algorithms, or other analytical techniques to extract insights from the data. This may include hypothesis testing, regression analysis, clustering, or classification, depending on the objectives.

6.Data Visualization:

Presenting the findings visually through charts, graphs, or dashboards. Visualization plays a crucial role in conveying complex information in an understandable and actionable format.

7.Interpretation and Inference:

Drawing meaningful conclusions from the analyzed data. This step involves connecting the results back to the original research questions or business objectives.

8.Pattern Recognition:

Identifying patterns, trends, or anomalies within the data. Recognizing relationships and dependencies that provide valuable information.

9. Statistical Inference:

Making inferences about a population based on a sample of data. Statistical tests help determine the significance of findings and the reliability of results.

10. Predictive Modeling:

Developing models that can predict future outcomes based on historical data. Predictive modeling is useful for forecasting and making informed decisions.

ANALYSING INCIDENT OCCUR IN GRAPHICAL PASSWORD AUTHENTICATION

Analyzing incidents in graphical password authentication requires a thorough investigation and understanding of security events or issues that could potentially compromise the system's integrity, confidentiality, or availability. Here is a step-by-step approach to analyzing incidents in graphical password authentication:

1.Identifying the Incident:

Reviewing System Logs: Carefully examine system logs and records to identify any unusual or suspicious activities related to graphical password authentication. Look for patterns, anomalies, or unexpected user behavior.

2.Classifying the Incident:

Categorizing Incidents:Classify incidents based on their nature, such as unauthorized access attempts, compromised accounts, or system vulnerabilities. I

3.Responding to the Incident:

Prompt Response: Ensure a swift and coordinated response to incidents. Activate an incident response team to contain, eradicate, and recover from the incident. Identify key stakeholders and establish

effective communication channels.

4. Collecting Data:

Gathering Evidence:Collect relevant data, including logs, user inputs, and system snapshots during and around the time of the incident. This information is crucial for conducting a root cause analysis and understanding the impact of the incident.

5. Analyzing the Root Cause:

Investigating the Incident: Determine the root cause of the incident. Analyze how it occurred, whether it was due to a technical vulnerability, user error, or malicious activity. Identify weaknesses in the graphical password authentication system.

6. Assessing the Impact:

Evaluating ConsequencesAssess the impact of the incident on users, data, and system functionality. Understand the severity and implications of the incident in terms of security and operational aspects.

7. Implementing Mitigation Strategies:

Applying Fixes:Develop and implement immediate fixes to address vulnerabilities or weaknesses identified during the incident. This may involve patching, updating, or reconfiguring the graphical password authentication system.

LITERATURE REVIEW

A literature review on graphical password authentication involves examining existing research, studies, and publications in the field. Here is a brief summary of the main findings from the literature on graphical password authentication:

1. Historical Development:

Early research on graphical passwords began in the early 2000s as an exploration of alternatives to text-based authentication. Researchers initially focused on image-based schemes like PassPoints and PassFaces, which laid the foundation for future advancements.

2.Cognitive Factors:

JETIR2403758

www.jetir.org (ISSN-2349-5162)

Studies emphasize the importance of understanding human cognitive processes in graphical password authentication. Visual memory, recognition, and recall all play significant roles in user authentication. Graphical passwords utilize images, patterns, and spatial memory to leverage these cognitive strengths.

3.User Behavior and Usability:

The literature highlights the impact of graphical passwords on user behavior and usability. Users generally find graphical authentication more intuitive and user-friendly compared to traditional text passwords. However, challenges such as creating passwords that are both memorable and secure have been explored.

4. Security Analysis:

Security evaluations of graphical password systems address concerns related to attacks, including shoulder surfing, brute-force attempts, and pattern analysis.

Researchers have proposed enhancements to mitigate vulnerabilities, such as incorporating anti-spoofing measures and improving resistance to common attacks.

5. Graphical Password Schemes:

Various graphical password schemes have been proposed and analyzed. These include recognition-based schemes like PassFaces, recall-based schemes like Draw-A-Secret, and cued-recall schemes like PassPoints. Each scheme introduces unique features, and their effectiveness is assessed based on factors such as memorability, security, and user acceptance.

6.Integration of Biometrics:

Recent literature explores the integration of biometrics with graphical password authentication.

1.1 HISTORICAL DEVELOPMENT:

The history of graphical password authentication can be traced back to the late 1990s when researchers began looking for alternatives to traditional alphanumeric passwords. In the early 2000s, innovative concepts like PassPoints emerged, which encouraged users to select a sequence of points on an image, utilizing their spatial memory for authentication. Around the same time, PassFaces introduced a recognition-based approach, prompting users to choose familiar faces from a set of images. In the mid-2000s, Draw-A-Secret (DAS) took a different approach by having users draw pre-defined shapes as their passwords. Cued-recall schemes, such as PassPoints with Cues, integrated additional hints to assist users in remembering their passwords. Towards the late 2000s, graphical password grids gained popularity, where users selected characters or images from a grid. In the 2010s, research focused more on usability, exploring user interactions and perceptions of graphical authentication. Recent developments have seen the integration of biometrics and multimodal approaches, adapting graphical passwords to mobile platforms. Current research aims to address challenges in adoption, including standardization and security concerns, while also exploring new graphical schemes and integration with emerging technologies. This ongoing evolution highlights the continuous pursuit of secure and user-friendly alternatives to traditional passwords, leveraging the strengths of visual and cognitive abilities in authentication methods.

1.2 COGNITIVE FACTORS:

The history of graphical password authentication can be traced back to the late 1990s when researchers began looking for alternatives to traditional alphanumeric passwords. In the early 2000s, innovative concepts like PassPoints emerged, which encouraged users to select a sequence of points on an image, utilizing their spatial memory for authentication. Around the same time, PassFaces introduced a recognition-based approach, prompting users to choose familiar faces from a set of images. In the mid-2000s, Draw-A-Secret (DAS) took a different approach by having users draw pre-defined shapes as their passwords. Cued-recall schemes, such as PassPoints with Cues, integrated additional hints to assist users in remembering their passwords. Towards the late 2000s, graphical password grids gained popularity, where users selected characters or images from a grid. In the 2010s, research focused more on usability, exploring user interactions and perceptions of graphical authentication. Recent developments have seen the integration of biometrics and multimodal approaches, adapting graphical passwords to mobile platforms. Current research aims to address challenges in adoption, including standardization and security concerns, while also exploring new graphical schemes and integration with emerging technologies. This ongoing evolution highlights the continuous pursuit of secure and user-friendly alternatives to traditional passwords, leveraging the strengths of visual and cognitive abilities in authentication methods.

1.3 USER BEHAVIOUR AND USABILITY:

User behavior and usability play a crucial role in the design and implementation of graphical password authentication systems. The key to the success of these systems lies in understanding how users interact with the authentication process and ensuring that it is intuitive, efficient, and secure. User behavior is influenced by various factors such as memorability, pattern formation, security awareness, and error rates, all of which impact the selection of graphical elements to create a password. Striking a balance between creating memorable yet secure passwords is vital for user satisfaction and system effectiveness. Additionally, user preferences for specific types of elements inform system design and customization.

On the usability front, the user-friendliness of graphical password systems is of utmost importance. Studies delve into feedback mechanisms, training and education initiatives, time efficiency in password creation and input, and adaptability to different user demographics. A positive user experience relies on effective visual cues, error messages, and a system that aligns with users' expectations and capabilities. Continual assessment and improvement based on user behavior and usability metrics are essential for

www.jetir.org (ISSN-2349-5162)

the widespread acceptance and success of graphical password authentication. By balancing security requirements with a focus on user experience, these systems not only enhance security but also provide a seamless and satisfactory interaction for users.

1.4 SECURITY ANALYSIS:

Security analysis plays a vital role in evaluating the strength and dependability of graphical password authentication systems. These systems aim to offer a secure alternative to traditional text-based passwords, making it crucial to understand their vulnerability to different threats. One important aspect of security analysis is examining potential attack vectors. Researchers and experts assess how susceptible graphical password systems are to common threats like shoulder surfing, brute-force attacks, and pattern analysis. Additionally, studies explore the effectiveness of anti-spoofing measures in preventing unauthorized access. A comprehensive security analysis also takes into account the entropy of graphical passwords, evaluating the strength of the chosen authentication methods and their ability to resist malicious attempts at unauthorized access.

When evaluating user-created graphical passwords, it is essential to assess their uniqueness and unpredictability, as these factors are crucial in thwarting guessing attacks. Researchers delve into the statistical distribution of chosen graphical elements and patterns to identify any patterns that might make passwords more vulnerable. Furthermore, security analyses scrutinize the resilience of graphical password systems against emerging threats, ensuring that they can adapt to evolving security challenges. The integration of additional security layers, such as biometric authentication, is also explored to strengthen the overall security of these systems. Ongoing security analyses are vital for identifying weaknesses, refining security measures, and ensuring that graphical password authentication systems provide a robust defense against potential exploits. This fosters user trust and maintains system integrity.

1.5 GRAPHICAL PASSWORD SHCEMES:

Graphical password schemes offer a dynamic and innovative approach to user authentication, with the goal of improving both security and user experience. These schemes utilize visual elements, such as images, patterns, or symbols, to create unique and memorable passwords. Recognition-based schemes, like PassFaces, require users to select familiar images or faces from a set, taking advantage of the human ability to recognize and remember faces. Recall-based schemes, like Draw-A-Secret (DAS), involve users reproducing a pre-defined pattern or shape, relying on memory recall. Cued-recall schemes, such as PassPoints with Cues, provide additional cues or hints to assist users in remembering their chosen graphical elements. Graphical password grids allow users to choose characters or images from a grid, adding an extra layer of complexity. Each scheme has its own advantages and challenges, which impact user behavior and system security. The variety of graphical password schemes reflects ongoing efforts to find a balance between usability and strong authentication, offering users alternatives to traditional text-based passwords while addressing the evolving landscape of cybersecurity threats.

1.6 INTEGRATION OF BIOMETRICS:

The incorporation of biometrics into graphical password authentication systems represents a significant step forward in enhancing security and user convenience. These systems combine visual elements with biometric authentication factors, such as fingerprint recognition, iris scanning, or facial recognition, to create a multi-layered approach to user verification. By integrating biometrics, security is strengthened through the addition of unique and inherent user characteristics, making it more difficult for unauthorized individuals to gain access. Moreover, this integration improves user convenience by eliminating the need for users to remember complex passwords. The seamless fusion of graphical elements and biometric data results in a comprehensive authentication solution that capitalizes on the strengths of both technologies. However, it is crucial to carefully consider privacy concerns, ethical considerations, and the potential for false positives or negatives in the biometric matching process. The ongoing exploration of biometric integration in graphical password systems demonstrates a commitment to advancing authentication methods that prioritize robust security and user-friendly experiences.

I.METHODOLOGY

2.1 EXISTING SYSTEM

The incorporation of biometrics into graphical password authentication systems represents a significant step forward in enhancing security and user convenience. These systems combine visual elements with biometric authentication factors, such as fingerprint recognition, iris scanning, or facial recognition, to create a multi-layered approach to user verification. By integrating biometrics, security is strengthened through the addition of unique and inherent user characteristics, making it more difficult for unauthorized individuals to gain access. Moreover, this integration improves user convenience by eliminating the need for users to remember complex passwords. The seamless fusion of graphical elements and biometric data results in a comprehensive authentication solution that capitalizes on the strengths of both technologies. However, it is crucial to carefully consider privacy concerns, ethical considerations, and the potential for **false** positives or negatives in the biometric matching process. The ongoing exploration of biometric integration in graphical password systems demonstrates a commitment to advancing authentication methods that prioritize **robust security and** user-friendly experiences.

2.2 PROPOSED SYSTEM

In the proposed graphical password authentication system, we present a unique approach that utilizes user interaction with dynamically generated images to enhance both security and user engagement. Users will be prompted to select specific elements from a constantly

www.jetir.org (ISSN-2349-5162)

evolving collection of images, guaranteeing a dynamic and unpredictable authentication process. To ensure adaptability to user preferences, the system incorporates machine learning algorithms that present images tailored to their historical selections while introducing new elements to prevent predictability. Furthermore, users have the option to personalize their graphical passwords based on their own preferences, such as choosing favorite themes or categories. This customization not only adds a personal touch but also enhances the memorability of the graphical password. The system places a strong emphasis on usability by maintaining an intuitive interface, allowing users to effortlessly navigate and interact with the graphical elements. Through continuous refinement and adaptability, the proposed system aims to offer a secure, user-friendly, and innovative alternative to traditional text-based authentication methods.

2.3 PROPOSED PLAN OF WORK:

The proposed work system entails the implementation of a comprehensive project management framework to streamline and enhance our organizational processes. This framework will incorporate agile methodologies to promote flexibility and responsiveness in project execution. The system will commence with a thorough project initiation phase, where project objectives, scope, and deliverables will be clearly defined. Subsequently, a collaborative planning stage will involve the creation of detailed project schedules, efficient resource allocation, and the establishment of clear communication channels. The implementation phase will utilize agile practices, breaking tasks down into iterative cycles with regular reviews and adaptability to changes in project requirements. To ensure transparency and collaboration, the system will integrate robust communication tools, facilitating real-time updates and feedback. Continuous monitoring and evaluation mechanisms will be in place to track project progress, identify potential obstacles, and implement timely adjustments. The proposed system aims to optimize project outcomes by fostering a collaborative, adaptive, and transparent work environment, ultimately enhancing overall efficiency and delivering successful project results.

2.4 IMPLEMTATION OF PROPOSED SYSTEM:

The proposed system will be implemented through a thorough planning phase, involving project stakeholders to define specific requirements, establish key milestones, and allocate resources effectively. To facilitate seamless collaboration and communication among team members, a project management platform that caters to agile methodologies will be chosen and integrated. The agile approach will play a crucial role in breaking down the project into manageable sprints, each with its own set of deliverables, ensuring adaptability to evolving requirements. Furthermore, a robust communication infrastructure will **be** established, consisting of regular team meetings, collaboration tools, and documentation processes, to promote transparency and real-time information sharing. Training programs will also be conducted to familiarize team members with the new system, fostering a shared understanding of project goals and methodologies. Continuous monitoring and feedback loops will be put in place to assess progress, address challenges promptly, and optimize project outcomes. The implementation of this system is expected to enhance project efficiency, encourage collaboration, and provide the necessary agility to successfully navigate the ever-changing landscape of project development.:

1. Stakeholder Engagement:

- Involve key stakeholders in the planning phase to gather requirements and ensure alignment with organizational objectives.
- 2. Selection of Project Management Platform:
- Carefully choose a project management platform that supports agile methodologies and meets the specific needs of the project.

3. Agile Methodologies:

- Integrate agile practices to enable iterative development, flexibility, and the ability to respond to changing project requirements.

4. Milestone Definition:

- Clearly define project milestones to track progress and ensure that the project stays on schedule.

5. Resource Allocation:

- Allocate resources efficiently to tasks and team members based on their skills and expertise.

6. Communication Infrastructure:

- Establish a robust communication infrastructure, including regular team meetings, collaboration tools, and documentation processes.

7. Training Programs:

- Conduct training programs to familiarize team members with the new system, ensuring a smooth transition and understanding of project goals.

8. Continuous Monitoring:

- Implement continuous monitoring mechanisms to track project progress, identify potential issues, and make timely adjustments.

9. Feedback Loops:

- Create feedback loops to gather input from team members, stakeholders, and end-users, fostering a culture of continuous improvement.

10. Adaptability and Flexibility:

- Emphasize adaptability and flexibility in project execution to accommodate changes in requirements and respond to unforeseen challenges.

11. Transparency:

- Foster transparency by promoting open communication, sharing project updates, and making relevant information accessible to all team members.

12. Optimization Strategies:

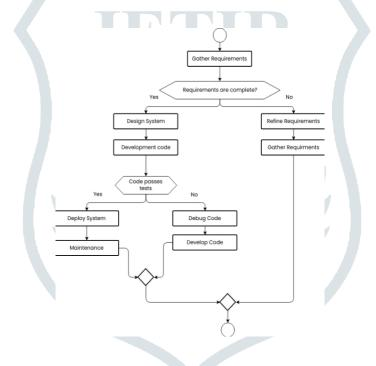
- Develop strategies for optimizing project outcomes, ensuring that the project delivers value and meets its objectives effectively.

2.5 SYSTEM ARCHITECTURE:

2..5.1 METHODOLOGY:

The proposed system will be implemented through a thorough planning phase, involving project stakeholders to define specific requirements, establish key milestones, and allocate resources effectively. To facilitate seamless collaboration and communication among team members, a project management platform that caters to agile methodologies will be chosen and integrated. The agile approach will play a crucial role in breaking down the project into manageable sprints, each with its own set of deliverables, ensuring adaptability to evolving requirements. Furthermore, a robust communication infrastructure will be established, consisting of regular team meetings, collaboration tools, and documentation processes, to promote transparency and real-time information sharing. Training programs will also be conducted to familiarize team members with the new system, fostering a shared understanding of project goals and methodologies. Continuous monitoring and feedback loops will be put in place to assess progress, address challenges promptly, and optimize project outcomes. The implementation of this system is expected to enhance project efficiency, encourage collaboration, and provide the necessary agility to successfully navigate the ever-changing landscape of project development

2.6. FLOW DIAGRAM:.



IV. SYSTEM SPECIFICATION:

3.1 SOFTWARE REQIREMENTS:

This section gives the details of the softwarethat are used for the development.

- HTML front-end application
- CSS Using for the styling sheets
- $JS\xspace$ for the validating the given web application.

3.2 SOFTWARE DESCRIPTION:

3.2.1. HTML:

HTML serves as the foundation of a web page, offering the framework and substance of a web document.

By utilizing a series of tags, HTML establishes various elements such as headings, paragraphs, lists, links, images, forms, and more. These tags establish the fundamental structure of a web page.

HTML's main focus lies in organizing information rather than determining its presentation or styling.

4.2.2. CSS

CSS is a powerful tool that allows developers to manipulate the appearance and arrangement of HTML elements. By utilizing selectors to target specific elements and declarations to define their styling properties, CSS enables the customization of colors, fonts, spacing, and positioning on a web page. To incorporate CSS into an HTML document, it can be included within the <style> tag in the <head> section or linked externally through a separate CSS file.

4.2.3 JAVASCRIPT:

JavaScript is a flexible coding language utilized to enhance web pages with interactivity, dynamic behavior, and functionality. It empowers you to modify HTML and CSS, react to user actions, initiate network requests, and execute calculations on the client-side, within the user's browser.

To incorporate JavaScript code into an HTML document, you can utilize <script> tags, placing them either within the <head> section or just before the closing </body> tag. Additionally, JavaScript code can be loaded from external files.

JavaScript, a versatile and dynamic programming language, has become an essential component of modern web development. It plays a significant role in creating interactive and dynamic user interfaces. JavaScript primarily operates on the client side, allowing developers to manipulate the Document Object Model (DOM) and seamlessly update web content based on user interactions. The introduction of ECMAScript 6 brought several modern features to JavaScript, such as arrow functions, template literals, and ES6 modules, which enhance code readability and maintainability

JavaScript also embraces asynchronous programming through mechanisms like promises and the Fetch API, making it easier to manage non-blocking operations like fetching data from servers. The language's prototype-based inheritance and support for closures provide developers with powerful tools for organizing and structuring their code.

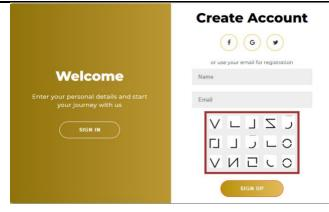
Additionally, JavaScript accommodates various design patterns and allows for hoisting, where variable and function declarations are moved to the top of their containing scope during compilation. JavaScript's role extends beyond the browser with technologies like Node.js, enabling server-side JavaScript development. It also interacts with numerous web APIs, including the DOM and the Web Audio API, enabling developers to create rich and interactive web applications

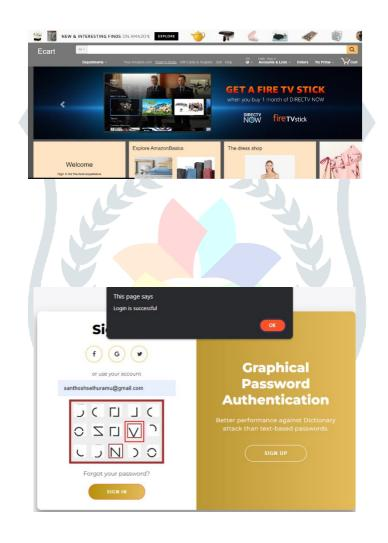
With the emergence of Progressive Web Apps (PWAs), JavaScript plays a crucial role in building web applications that offer a seamless and app-like experience, supporting offline functionality and push notifications. JavaScript is also known for its testing-friendly nature, with robust testing frameworks like Jasmine and Jest, ensuring code reliability and facilitating the adoption of agile development practices. By embracing functional programming concepts, JavaScript empowers developers to write expressive and concise code, making it an indispensable tool for web developers worldwide.

RESULTS:

Sign in f G () or use your account Email	Graphical Password Authentication Better performance against Dictionary attack than text-based passwords.
Forgot your password?	

www.jetir.org (ISSN-2349-5162)





V. CONCLUSION AND FUTURE SCOPE

5.1 CONCLUSION

To summarize, graphical password authentication offers a promising alternative to traditional text-based passwords by addressing their limitations and security concerns. The use of images or patterns provides users with a more intuitive and memorable way to authenticate, reducing issues like forgotten passwords or easily guessable combinations.

However, the widespread adoption of graphical passwords faces challenges such as standardization, usability concerns, and susceptibility to certain types of attacks. To design effective graphical password systems, it is important to carefully consider user experience, security measures, and ongoing research to stay ahead of emerging threats.

Ultimately, while graphical password authentication enhances security and user convenience, it should be integrated as part of a multifaceted approach to cybersecurity. Combining it with other authentication methods and security practices creates a robust defense against unauthorized access and data breaches. As technology advances, ongoing research and development in this field will further refine and improve graphical password systems, making them more secure and user-friendly for various applications.

5.2 FUTURE SCOPE:

To summarize, graphical password authentication offers a promising alternative to traditional text-based passwords by addressing their limitations and security concerns. The use of images or patterns provides users with a more intuitive and memorable way to authenticate, reducing issues like forgotten passwords or easily guessable combinations.

However, the widespread adoption of graphical passwords faces challenges such as standardization, usability concerns, and susceptibility to certain types of attacks. To design effective graphical password systems, it is important to carefully consider user experience, security measures, and ongoing research to stay ahead of emerging threats.

Ultimately, while graphical password authentication enhances security and user convenience, it should be integrated as part of a multifaceted approach to cybersecurity. Combining it with other authentication methods and security practices creates a robust defense against unauthorized access and data breaches. As technology advances, ongoing research and development in this field will further refine and improve graphical password systems, making them more secure and user-friendly for various applications.

VI. REFRENCES:

"Human-Computer Interaction" authored by Alan Dix, Janet Finlay, Gregory D. Abowd, and Russell Beale explores the field of interaction between humans and computers.

Ross J. Anderson's book, "Security Engineering: A Guide to Building Dependable Distributed Systems," delves into the subject of creating secure and reliable distributed systems.

Richard E. Smith's publication, "Authentication: From Passwords to Public Keys," provides insights into the various methods of authentication, ranging from traditional passwords to the use of public keys.

Simson Garfinkel's work, "Usable Security: History, Themes, and Challenges," offers a comprehensive overview of the history, key themes, and challenges in the field of usable security.

Patrick Flynn and Utpal Garain's book, "Biometric Authentication: A Machine Learning Approach," focuses on the application of machine learning techniques in the field of biometric authentication.

"Security in Computing" by Charles P. Pfleeger and Shari Lawrence Pfleeger can be rewritten as:

"The Principles and Practice of Computer Security" authored by William Stallings and Lawrie Brown.

"Human-Computer Interaction: Design and Evaluation of User Interfaces" by Jenny Preece, Yvonne Rogers, and Helen Sharp can be rewritten as:

"Designing and Assessing User Interfaces for Human-Computer Interaction" authored by Jenny Preece, Yvonne Rogers, and Helen Sharp.

"The Web Application Hacker's Handbook: Finding and Exploiting Security Flaws" by Dafydd Stuttard and Marcus Pinto can be rewritten as:

"Discovering and Exploiting Security Vulnerabilities in Web Applications" authored by Dafydd Stuttard and Marcus Pinto.

"Designing for Interaction: Creating Smart Applications and Clever Devices" by Dan Saffer can be rewritten as:

"Creating Intelligent Applications and Innovative Devices through Interaction Design" authored by Dan Saffer